

feel the difference

Making dental care safe, efficient and pleasant.

-



Your skills are worth LM[™]

Whether it comes to the design or the production of the LM-Dental[™] instruments, we focus on the specific needs of the dental experts. We are in a constant communication with the end users of our products to keep our product development on the cutting edge. We are the innovation leader that others copy. Our radical product theses of the 1980s – a thicker handle, optimized shape, elastic surface, lightness and color coding – have become industry wide standards in the 21st century.

The ergonomics has been the guiding light of our product development since the establishment of the company. Based on new research we now know more than ever about ergonomic instrumentation. The result is LM-ErgoSense®, a future icon in dentistry. With contemporary coating technology we are able to add on additional features, that offer unique benefits for you and your patient. Sharpen free periodontal and non-stick restorative instruments are available for you to choose.

In addition to the new level of ergonomics, LM-ErgoSense® offers new opportunities with its built-in RFID technology, which together with scanning readers and software create a unique LM Dental Tracking System[™].

You can feel the difference and so does your most satisfied patient.

PLANMECA

LM-DentalTM is part of the Planmeca Group, one of the world's leading manufacturers of dental equipment. www.planmeca.com

3 LM-DENTAL[™]

Ergonomics and coatings | LM Sharp Diamond[™] sharpen free coating | LM-ErgoSense® & LM Dental Tracking System[™] | Handle selection

DIAGNOSTICS

Mirror handles | Explorers | Periodontal probes | Furcation probes

PERIODONTICS

LM Sharp Diamond[™] sharpen free instruments | Sickle scalers | Universal curettes | Special instruments | Gracey finishing curettes | LM-ErgoMix[™] implant series | Surgical handle

40 RESTORATION

Cavity preparation | Carrying and placing filling materials | Aesthetic restorations | LM-Arte[™] instruments | LM-MultiHolder[™] system | Non-stick LM Dark Diamond[™] instruments | Condensing and layering | Contouring and sculpting

ENDODONTICS

Hand files and reamers | Root canal explorer | Root canal excavators | Endo plugger | Endo spreaders

EXTRACTION

Elevators | Luxating instruments | Root tip instruments

7 IMPLANT SURGERY

Instruments for implant positioning

9 ORTHODONTICS

Removable appliances | Orthodontic hand instruments

9 INSTRUMENT HANDLING & MAINTENANCE

LM-ServoMax[™] tray system | LM-Servo[™] cassettes | Coding products | LM-RondoPlus[™] sharpening machine | LM[™] instrument reprocessing recommendations

The pioneer in INSTRUMENT ERGONOMICS

How to define the ergonomics of a hand instrument? Firstly a non-slip, natural grip on an instrument are essential. Secondly a lightweight and optimized design prevents effectively occupational diseases. Thirdly a good tactile sensitivity and easy handling of the instrument guarantee the best clinical results. Reliability, wear resistance and comfort are the features that will be evident for both, the dentist and the patient. These are the guiding principals how Pekka Kangasniemi, DDS, one of the founders of LM[™], defined instrument ergonomics already in the 1980s.

Still today our aim in product development is to innovate together with the clinicians. Based on new research we now know more than ever about ergonomic instrumentation. The result is LM-ErgoSense®, which fits the hand perfectly, enables relaxed grip and offers ultimate tactile sensitivity.

Contemporary coatings offer new benefits

With contemporary coating technology we are able to add additional features to our dental instruments offering unique benefits. Sharpen free periodontal and non-stick restorative instruments are finally reality. LM Dark Diamond[™] instruments with non-stick diamond like coating allow for pleasant and precise contouring of composite resins.

Sharpen or not?

In periodontics the hot discussion topic has been whether instruments should be sharpened or not. In both cases LM[™] periodontal instruments are ultimate in metallurgy. The high wear resistance and hardness of the blade metal makes them efficient, long-lasting and comfortable. Resulting from the advanced material technical research and modern micro coating technology LM[™] can offer the highest quality in both uncoated and coated product categories.

Sharpen free - The micro coated LM Sharp Diamond[™] instruments are completely sharpen free and razor sharp.

Resharpen - If you wish to resharpen the uncoated LM-DuraGradeMAX[™] supersteel offers you the ultimate wear resistance.

The choice is yours.

UNCOATED

LMDuraGradeMAX[™] supersteel

- High wear resistance
- Immune to corrosion
- Can be resharpened

Elastic, ergonimic surface material and optimal contouring - comfortable and non-slip grip

Special alloyed metal core
- lightweight structure
- metal-to-metal connection
for enchanced tactile sensitivity

Optimal rigidity

excellent sensitivity and efficiencyoutstanding corrosion resistance

Precision formed tips and high-quality finishing -extremely sharp and smooth cutting edge

COATED

LMDarkDiamond™ non-stick coating

- Exclusive diamond like coating for restorative instruments

- Extremely hard & smooth surface
- Easy non-stick application and modeling of composite
- Dark color for maximum contrast

High-tech production

Like every true professional we also aim for the

production process to achieve the best possible

ultimate perfection in our work. LM-Dental™

devotes its entire product development and

quality in all our products for you to have the

very best tools to work with. We deliver the

highest of quality to guarantee your success

in the treatment results. All our products are

technology

produced in Finland.

Enjoy sharpen free prophy & perio

Opposites attract. This holds true with high-quality, periodontal instruments. Optimally they are razor sharp, extremely hard, yet smooth and light. A new micro membrane coating made using modern Physical Vapor Deposition (PVD) technology enables LM[™] to create LM Sharp Diamond[™] instruments with the optimum combination of these features. LM Sharp Diamonds[™] are completely sharpen free, tough but refined, offering unique benefits for you and your patient.

"It's great that I don't need to waste my time on sharpening any longer! Since the LM Sharp Diamond[™] instruments are totally sharpen free, I can concentrate on the clinical work. Even my patients have noticed how these instruments feel more comfortable and are quieter. I can remove calculus with controlled strokes using extremely light grip. The long-lasting sharpness really makes a difference!"

Anna, Registered Dental Hygienist, USA

COATED

LMSharpDiamond™ sharpen free coating

- Micro membrane coating for periodontal instruments made using the most advanced PVD (Physical Vapor Deposition) technology
- Completely sharpen free
- Superior long-lasting sharpness
- Maximal wear resistance



Cutting edge of the LM Sharp Diamond[™] curette and the magnification of the edge after the test.



Cutting edge of a typical non-coated curette and the magnification of the edge after the test.

CHOOSE SHARP.

SHARPEN FREE MICRO COATING

You will enjoy full control and improved tactile sense while easily effectively removing the calculus.



DIAMOND-LIKE FEATURES

Sharpen free	$\mathbf{\nabla}$		
Superior sharpness			
Highest rated ergonomics			
Minimum maintenance			

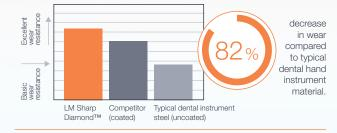
RDNESS O

HRC

HARDNESS

Hardness contributes to the durability of the instrument. LM Sharp Diamond[™] reach hardness of over 63 on Rockwell scale.

WEAR RESISTANCE**



Reference studies: *(1) Sommene E, Nevala N: Evaluation of ergonomics and usability of dental scaling instruments; Dental scaling simulation and Field study, part III. Finnish Institute of Occupational Health, LM-Instruments O; (2) Nevala N, Sormunen E, Remes J, Suomalainen K: Ergonomic and productifyle valuation of scaling instruments in dentistry. The Ergonomics Open Journal 2013; 6, 6-12. ** Leppäniemi J. et all: The inlumence of PVD coatings on the wear performance of steel dental curretters. Key Engineering Materials Vol. 674 (2016); 289-295.

LM-ErgoSense® instrument handle

UNIQUE COMBINATION OF SENSATIONAL ERGONOMICS AND NEW RFID TECHNOLOGY

Today the focus is on ergonomics – without losing sight of efficiency. The LM-ErgoSense® hand instrument meets both of these requirements and is truly a unique combination of ergonomic design and integrated new RFID technology. It is the outcome of intense research and product development in close cooperation with dental clinicians and professionals. An ergonomic, high quality hand instrument naturally feels good in the hand. Even genuinely sensational as the smart LM-ErgoSense® has been described.

Rated as the best hand instrument

The value of a truly ergonomic instrument grip can never be emphasized enough as revealed in several scientific studies. A hand instrument with thick silicone handle has been found to be more usable, cause lower perceived strain and to be more productive than those with thinner handles (1). LM-ErgoSense® was rated as the best in ten out of fourteen specified usability features compared with the other tested instruments in a dental scaling simulation (1). It was also ranked as the best instrument.

Most participants in the authentic scaling part of the study considered the LM-ErgoSense® silicone handle as their favorite due to the enhanced grip, comfort and instrument's functional design. The participants' evaluations were based on their active use of the LM-ErgoSense® in authentic clinical work. In another study focusing on ergonomics, usability characteristics and work productivity using different manufacturers' hand instruments the thick, silicone coated LM hand instruments were the most preferred choice in regard to all 18 usability criteria used in the test (2).

"Feels great

in the hand."

Reference studies

Sormunen E., Nevala N: Evaluation of ergonomics and usability of dental scaling instruments; Dental scaling simulation and Field study, part III Finnish Institute of Occupational Health, LM-Instruments Oy.
 Nevala N, Sormunen E, Remes J, Suomalainen K: Ergonomic and productivity evaluation of scaling instruments in dentistry. The Ergonomics Open Journal 2013; 6, 6-12.

INTELLIGENCE INSIDE

In designing LM-ErgoSense® instrument LM[™] developed an intelligent instrument offering unique opportunities to improve material handling and patient safety in the clinic as a part of LM Dental Tracking System[™]. All the LM[™] instruments with LM-ErgoSense® handle are available with integrated RFID chip enabling a complete and reliable traceability by LM DTS[™].

More information on page 41 and at www.dentaltracking.com

Choose smart.

Unique intelligence inside Advanced RFID technology

Great tactile sensitivity

Larger diameter & optimal design

Rated best in clinical testing (1)



Scan the QR for story of LM-ErgoSense®



Choosing the most ergonomic hand instrument can make a big difference in terms of discomforts and disorders when performing dental work. It is by no means insignificant what the diameter of the hand instrument's handle is or what the material of the grip surface is. When holding the instruments for approximately 2,000 hours each year, the design, weight and feel of the instrument are crucial for the dental practitioner in terms of his/her performance and productivity.

I M[™] instruments are available with a selection of different handles. All exceptionally ergonomic due to the elastic silicone coating and optimized contouring. The clinician's hand fit and indication both play a role in selecting an ideal handle type. Interchanging different handles, may place the user's hand under even less strain.

LM 207-208 ES GRA 7-8

Colors, naming and coding

To facilitate color coding and brighten up working practices all the LM™ instruments come in refreshing colors. The name and the code number on the handle ease the identification of the instrument during clinical procedures and a maintenance.

Handle selection



LMErgoSense®

The larger diameter and design provide sensational grip that has been proven to be ergonomic and efficient in scientific clinical testing.

LM-ErgoSense® handle is available with integrated LM DTS™ RFID tag. The compatibility with the LM Dental Tracking System™ offers many opportunities to improve asset management and patient safety.

More information about unique LM Dental Tracking System™ at www.dentaltracking.com.

Codes and diameters



(Ø 13.7 mm)



ES = LM-ErgoSense® handle EST = LM-ErgoSense® handle with integrated LM DTS[™] RFID tag



XSI = LM-ErgoMax[™] handle (Ø 11.5 mm)

LMErgoMax[™]

Classic ergonomic design that

others copy. Functions well in all clinical procedures and

guarantees excellent tactile

sensitivity and relaxed grip.



Special handles



LMErgoNorm[™]

The thinner handle that functions best in light clinical procedures.

LMErgoMix[™]

The LM-ErgoMix[™] handle for exchangeable tips offers all the economical and ecological benefits of retipping. See page 38.

LMErgoSingle[™]

Well balanced mirror handle with better reachability. See page 10.

Choosing the instrument with

Non-stick restorative instruments

LM Dark Diamond[™] instruments with non-stick coating allow easy placing and contouring of composite resins. Dark colored tips provide maximum contrast against the filling and reduce the reflections. LM Dark Diamond™ instruments are available with LM-ErgoSense® handle and also with integrated LM DTS™ RFID taq.

See the codes and features on pages 47-48.

No more sharpening!

Sharpen free LM Sharp Diamond[™] instrument tips are made from exceptionally durable special metal alloy, and their wear resistance is enhanced by a protective micro membrane coating made using the most advanced PVD (Physical Vapor Deposition) technology. LM Sharp Diamond™ instruments with LM-ErgoSense® handle combine optimal characteristics of superior sharpness, tactile sensitivity and comfort.

LM Sharp Diamond[™] instruments, like all LM[™] hand instruments with LM-ErgoSense® handle, are available with integrated LM DTS™ RFID tag for the compatibility with unique LM Dental Tracking System™.

Choose sharp and work efficiently.

Codes and features

SD ES = LM-ErgoSense® handle with sharpen free LM Sharp Diamond[™] coating

SD EST = LM-ErgoSense® handle with sharpen free LM Sharp Diamond[™] coating and integrated LM DTS™ RFID tag



SI = LM-ErgoNorm™handle (Ø 8.5 mm)

EM = LM-ErgoMix[™] handle (Ø 12.5 mm)

ESI = LM-ErgoSingle[™] handle (Ø 11.5 mm)

DIAGNOSTICS

Virror handles | Explorers | Periodontal probes | Furcation probes



.MErgoSense

MIRROR HANDLES

Simple stem

LM 25 mirror handle threads are in accordance with international standard M2.5. The mirror shank must have a diameter of 2.5 mm.

Cone socket

LM 28 mirror handle threads are in accordance with international standard UNF4-48. The mirror shank must have a diameter of 2.6 mm.





LM-ErgoSingle™ Mirror Handle

- Well balanced, better reachability

- Color options: red, grey and blue

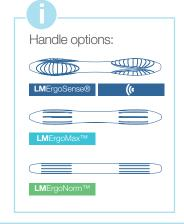


LMErgoSingle™ ● LM 28 ESI RED LM 28 ESI GREY ■ LM 28 ESI BLUE

Mirror Handle 25

Simple stem design, single-endedColor options: red, grey and blue









Mirror Handle 28

- Cone socket design, UNF4-48 threads, single-ended е

- Color options: red, grey and l	blue
----------------------------------	------

LM ErgoSense®	
 LM 28 ES RED LM 28 ES GREY LM 28 ES BLUE 	
((*	
(¢ LM 28 ES REDT	
N.	

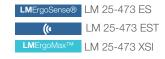
Mirror Handle, ortho

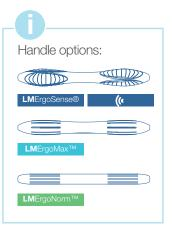
- Orthodontic mirror handle with Bausch-Verbiest design
- For measuring the sagittal overjet and vertical overbite
- Millimeter scale, total length 25 mm



Mirror Handle JM

- For implant installation





LMErgoMax™

LM 28 XSI RED

LM 28 XSI GREY

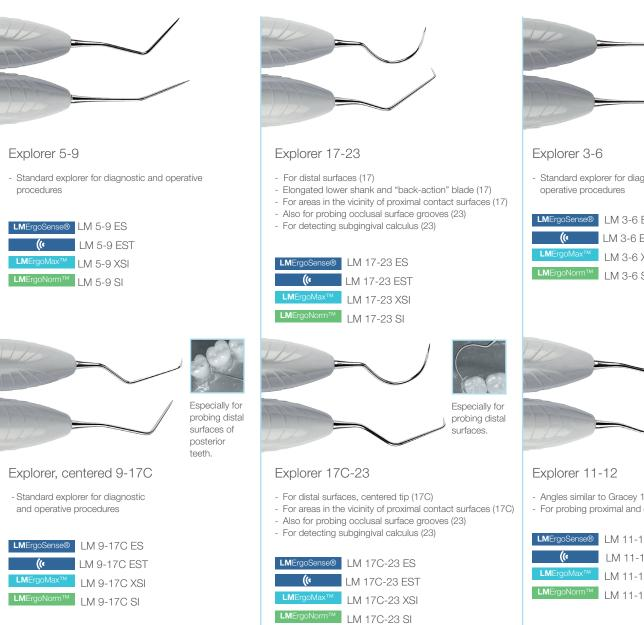
LM 28 XSI BLUE

EXPLORERS


For diagnosing calculus and caries and exploring of pockets, restorations and furcations.








- Standard explorer for diagnostic and operative procedures





- Standard explorer for diagnostic and

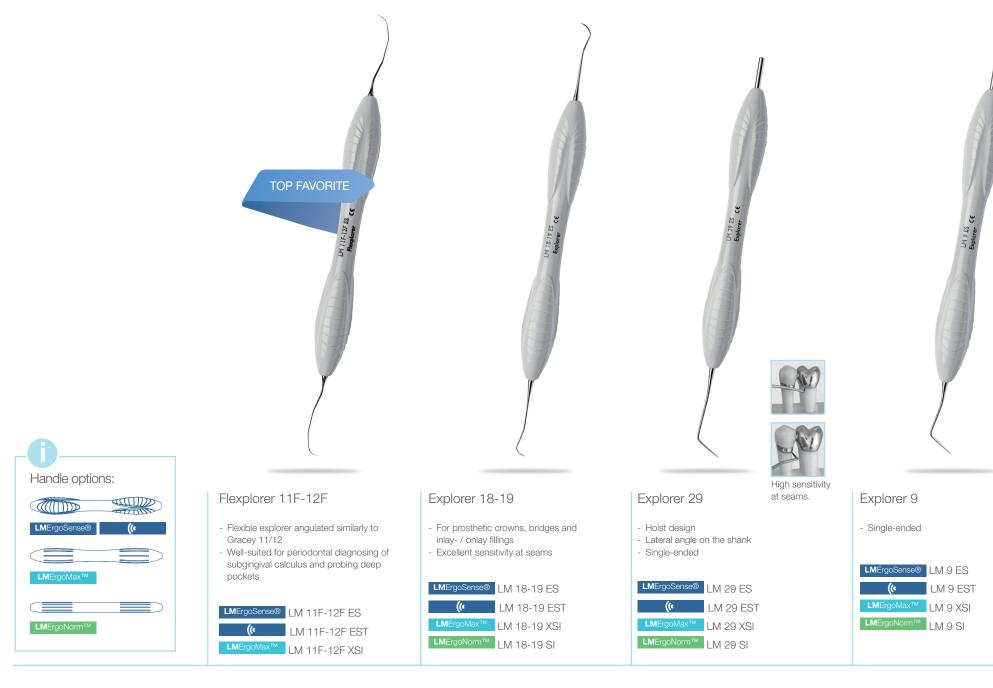
LMErgoSense®	LM 3-6 ES
((*	LM 3-6 EST
LM ErgoMax™	LM 3-6 XSI
LM ErgoNorm™	LM 3-6 SI



root examination.

- Angles similar to Gracey 11/12
- For probing proximal and cervical caries

LM ErgoSense®	LM 11-12 ES
((1	LM 11-12 EST
LM ErgoMax™	LM 11-12 XSI
LM ErgoNorm™	LM 11-12 SI



PERIODONTAL PROBES probing caries and parodontium. Most periodontal probes are available also in single-ended 2 mm scale 2 mm scale 2 mm scale 3 mm scale ball end ball end ball end Color-coded scales facilitate 8 3 mm 2 mm 6 scale scale 4 Ball end ø 0,5 mm Increases tactile sensivity - Does not damage tissue or pierce pocket bottom Gives more accurate pocket depth measurement Gives information on subgingival calculus and other root surface unevenness Explorer - Periodontal Explorer - Periodontal Explorer - Periodontal Explorer - Periodontal Probe Probe 23-52B Probe 8-520B Probe 23-520B 23-530B LMErgoSense® LM 23-52B ES LMErgoSense® LM 8-520B ES LMErgoSense® LM 23-520B ES LMErgoSense® LM 23-530B ES ((* LM 23-52B EST LM 23-520B EST LM 8-520B EST ((« LM 23-530B EST LMErgoMax[™] LM 23-52B XSI LM 8-520B XSI LM 23-520B XSI LMErgoMax[™] LM 23-530B XSI LMErgoNorm™ LM 23-52B SI LMErgoNorm™ LM 23-520B SI LMErgoNorm™ LM 8-520B SI LMErgoNorm™ LM 23-530B SI

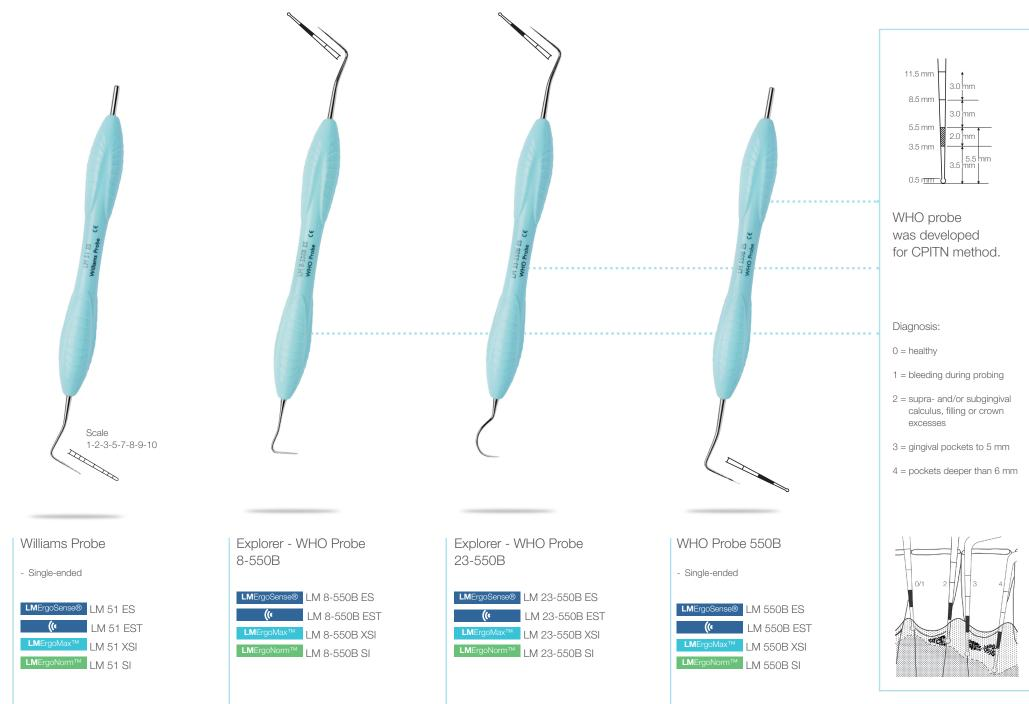
Combination instruments for

measurement of the gingival

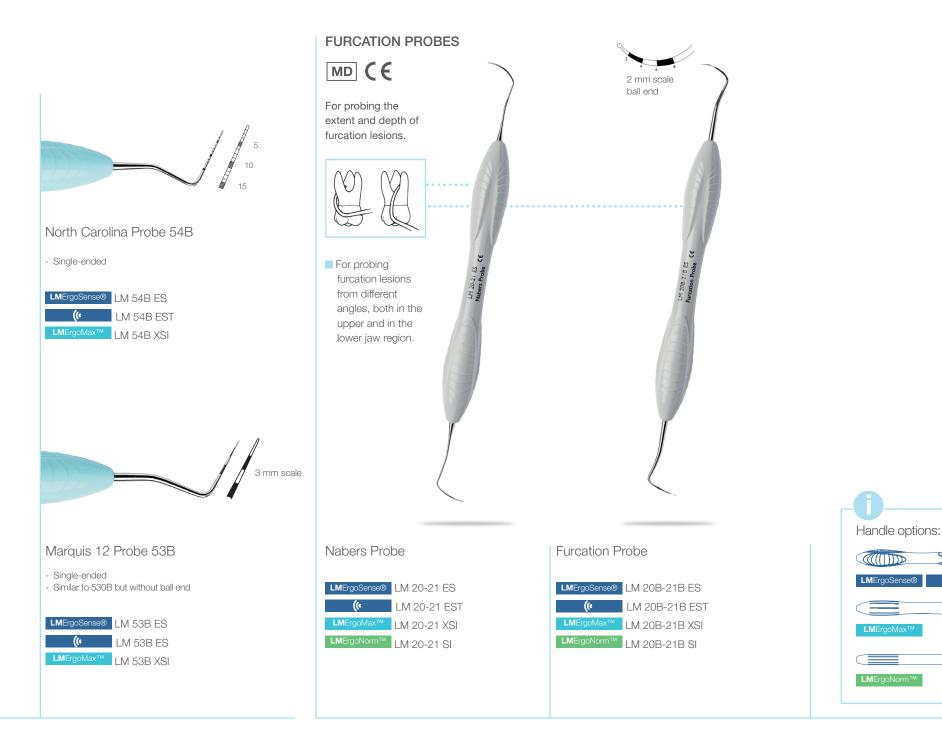
designs.

pocket

MD CE



DIAGNOSTICS – FURCATION PROBES





PERIODONTICS

Sharpen free LM Sharp Diamond[™] coated instruments

Sickle scalers | Universal curettes | Dual Graceys Special instruments | Gracey curettes | LM-ErgoMix[™] implant instruments | Periodontal hand instrument sets

PERIODONTAL INSTRUMENTS WITH SHARPEN FREE COATING

LMSharpDiamond[™] - Enjoy sharpen free prophylaxis and perio

LM Sharp Diamond[™] instruments are completely sharpen free. These instruments are made from exceptionally durable special metal alloy, and its wear resistance is enhanced by a protective micro membrane coating.

Sharpness & comfort

LM Sharp Diamond[™] instruments with LM-ErgoSense® handle are especially suitable for clinicians who use hand instruments frequently and want to minimize the time spent maintaining dental instruments. These instruments combine optimal characteristics of superior sharpness, tactile sensitivity and comfort.

Better instruments, better outcomes

LM Sharp Diamond[™] instruments are well-suited for all forms of scaling. These instruments retain their original functionality, size and shape throughout their lifetime. The time saved from sharpening can be used for productive work and promotion of health. Choose sharp and work efficiently.

It's great that I don't need to waste my time on sharpening any longer! Since the LM Sharp Diamond[™] instruments are totally sharpen free, I can concentrate on the clinical work. I can remove calculus with controlled strokes using extremely light grip. The long-lasting sharpness really makes a difference!"

Anna, Registered Dental Hygienist, USA

Unique benefits for you and your patient

Savings of time & money

Highest rated ergonomics with sensational grip*

Long-lasting superior sharpness Improved productivity

& clinical results

You will enjoy full control and improved tactile sense, while effectively removing the calculus.

For more information scan the QR code or visit www.lm-dental.com /sharpdiamond



LMSharpDiamond[™]

SICKLE SCALERS MD CE

"

LMSharpJack[™] - what a great instrument!

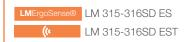
It has the best features you could wish for. It's very narrow and thin which allows you to enter everywhere, even in the smallest areas. Perfect that the tip is so long so you can get in between molars. My favorite without competition, I'm in love!"

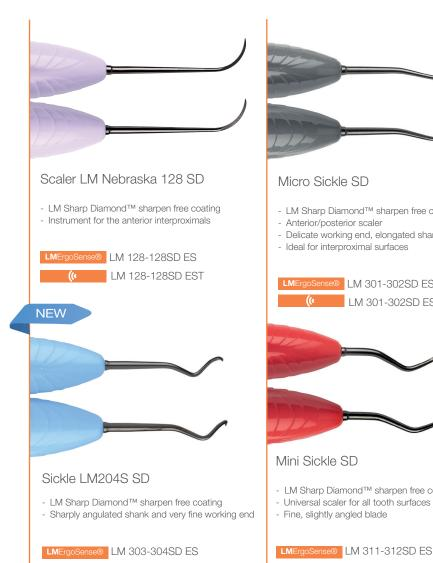
Malin, Registered Dental Hygienist, Sweden

The new LM-SharpJack™ instrument features extra long, thin blades for convenient interproximal access presenting the most popular scaler design in the US. The shank is optimally angled to universally adapt in anterior and posterior regions.

LM-SharpJack[™] SD

- LM Sharp Diamond[™] sharpen free coating
- Anterior/posterior scaler
- Thin dual-edged blades for easy and efficient interproximal access









Micro Sickle SD

- LM Sharp Diamond[™] sharpen free coating
- Anterior/posterior scaler
- Delicate working end, elongated shank
- Ideal for interproximal surfaces

LMErgoSense® LM 301-302SD ES LM 301-302SD EST



- LM Sharp Diamond[™] sharpen free coating

ILM 311-312SD ES LM 311-312SD EST



Sickle LM23 SD

- LM Sharp Diamond[™] sharpen free coating
- Posterior scaler
- Shorter blades and longer lower shank than in Mini Sickle (LM 311-312SD ES)







Scaler H6-H7 SD

- LM Sharp Diamond[™] sharpen free coating
- Longer shank and smaller lateral bending
- than in LM-SharpJack™ (LM 315-316SD ES) - For all tooth surfaces

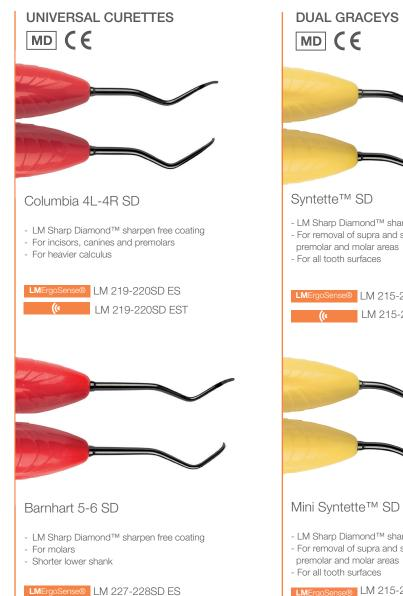




more info & video at www.lm-dental.com/ SharpJack

PERIODONTAL INSTRUMENTS WITH SHARPEN FREE COATING





- The original LM Dual GraceyTM combining the benefits of universal curette and a Gracey curette in one - More information on page 29



- LM Sharp Diamond[™] sharpen free coating - For removal of supra and subgingival calculus in premolar and molar areas





Mini Syntette[™] SD

- LM Sharp Diamond[™] sharpen free coating
- For removal of supra and subgingival calculus in







NEW

Syntette[™] Anterior SD

- LM Sharp Diamond[™] sharpen free coating - For removal of supra and subgingival calculus in premolar and anterior areas - For all tooth surfaces

LMErgoSense® LM 275-276SD ES

LM 275-276SD EST

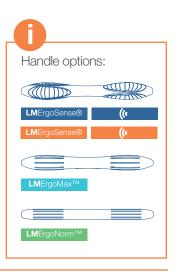


NEW

Mini Syntette[™] Anterior SD

- LM Sharp Diamond[™] sharpen free coating - For removal of supra and subgingival calculus in premolar and anterior areas - For all tooth surfaces

LMErgoSense® LM 275-276MSD ES LM 275-276MSD EST



LM 227-228SD EST

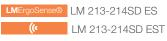
LMSharpDiamond[™]





Gracey 13/14 SD

- LM Sharp Diamond[™] sharpen free coating
- For premolars and molars
- For distal surfaces



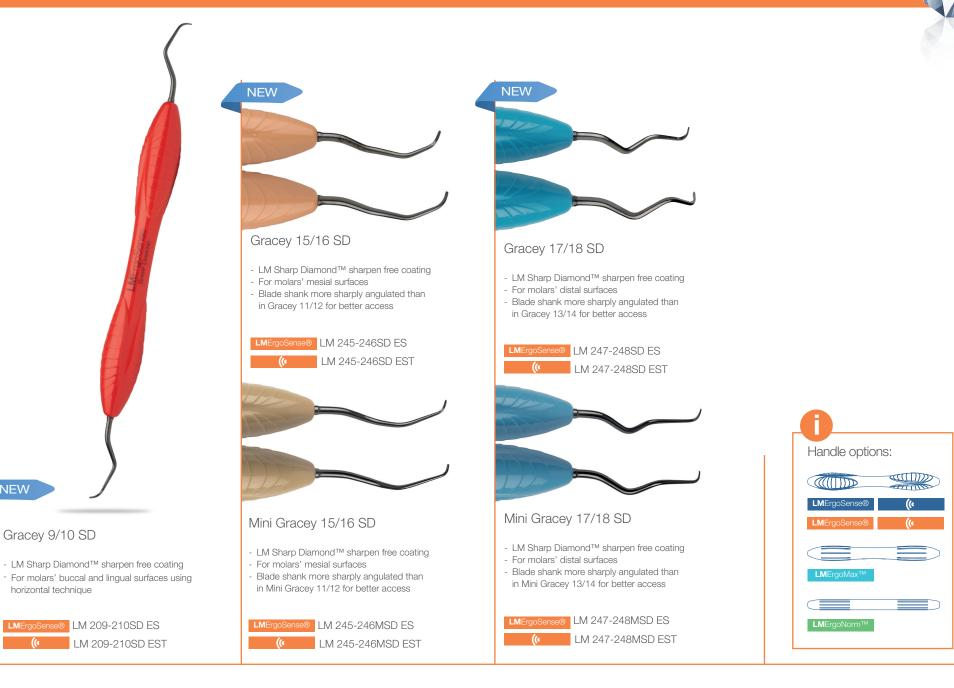


Mini Gracey 13/14 SD

- LM Sharp Diamond[™] sharpen free coating
- For premolars and molars
- For distal surfaces



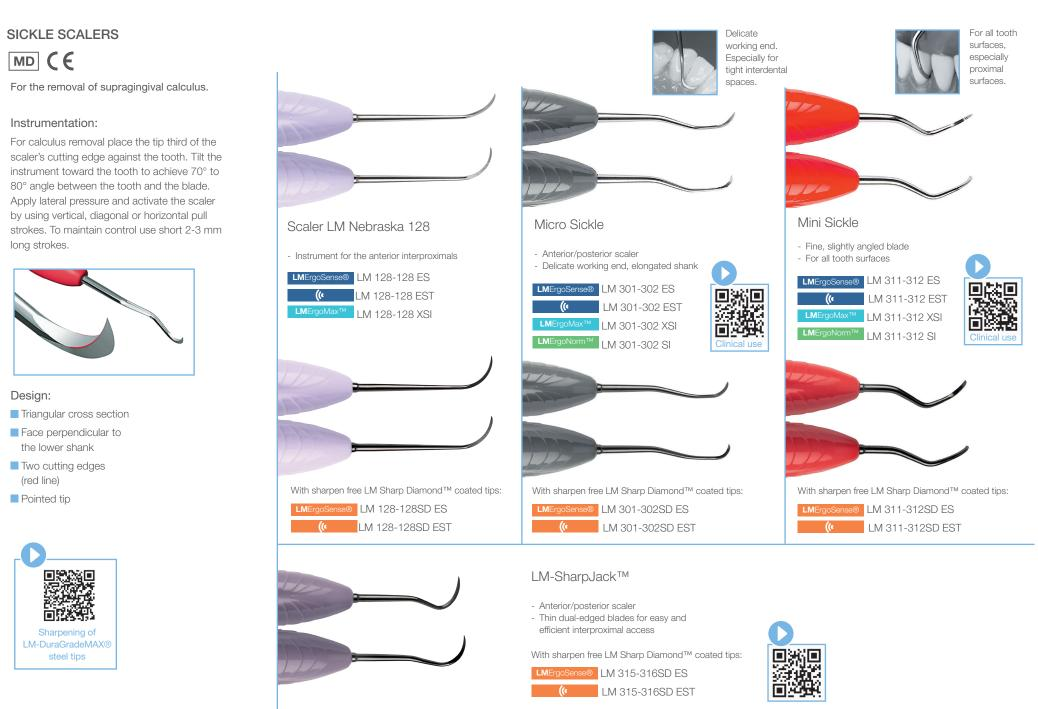
PERIODONTAL INSTRUMENTS WITH SHARPEN FREE COATING

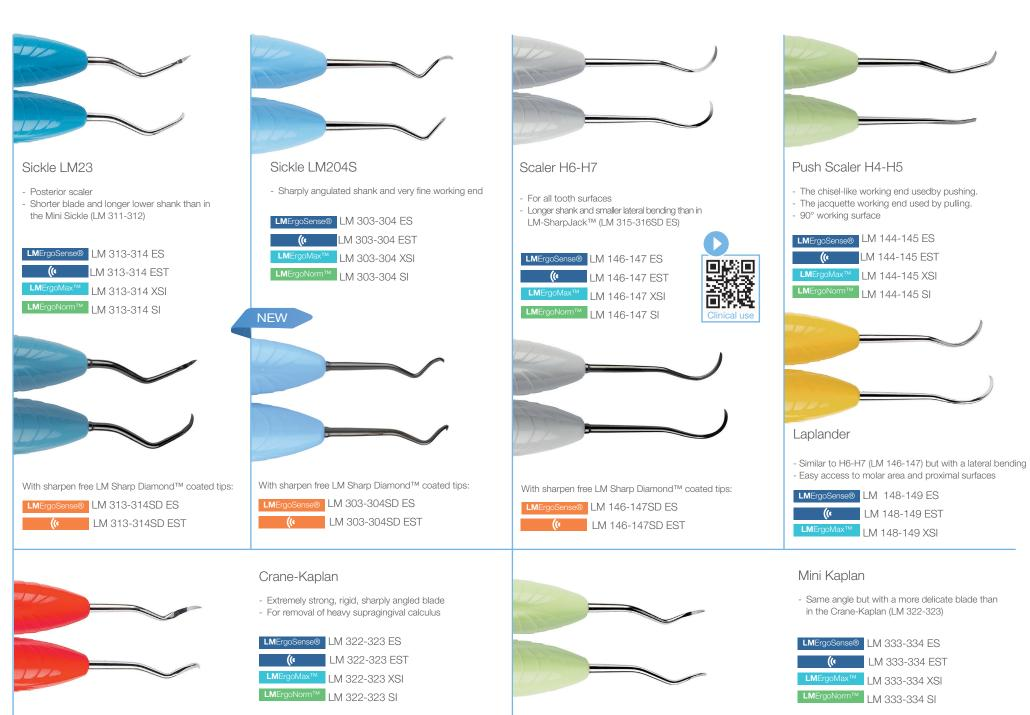


NEW

Gracey 9/10 SD

horizontal technique





UNIVERSAL CURETTES



Designed for the removal of moderate and heavy calculus from all supra- and subgingival tooth surfaces.

Instrumentation:

For calculus removal place one of the cutting edges of the universal curette against the tooth surface. Tilt the instrument toward the tooth to achieve 70° to 80° angle between the tooth and the blade. Apply lateral pressure and activate the curette by using vertical, diagonal or horizontal pull strokes. Both cutting edges of the same curette can be used by simply tilting the instrument one way or the other.



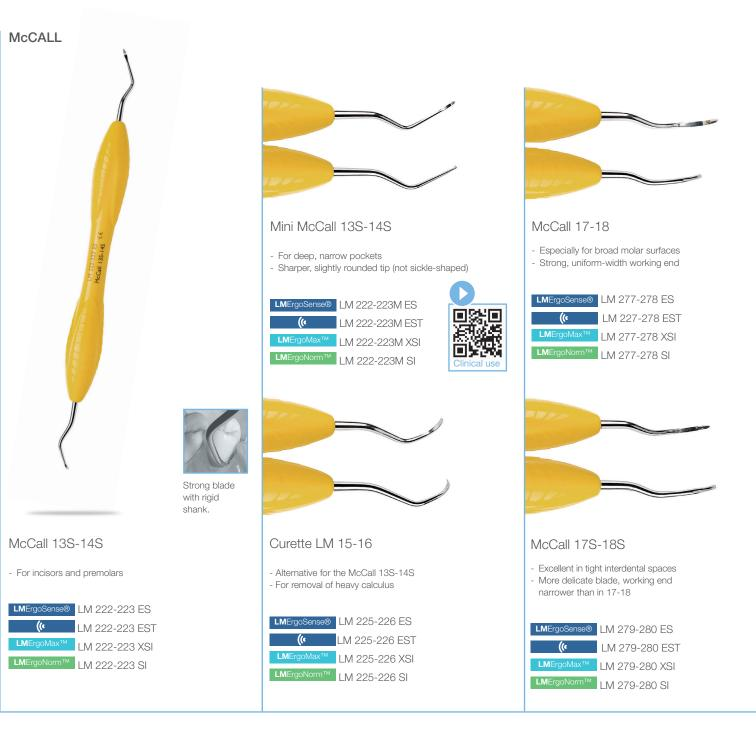
80

口液学品的

Sharpening

Design:

- Working end perpendicular to the lower shank
- Two cutting edges (red line)
- Rounded tip



LANGER Langer curettes combine universal curette's working end with Gracey curette's shank angulation. Angulations ease access to difficult areas and both mesial and distal surfaces can be treated with the same instrument end. Langer 3/4 - For premolars and molars in the upper jaw LMErgoSense® LM 283-284 ES LM 283-284 EST ((* LM 283-284 XSI LMErgoNorm™ LM 283-284 SI Langer 1/2 Langer 5/6 - For premolars and molars in the lower jaw - For incisors in the upper and lower jaw LMErgoSense® LM 281-282 ES LMErgoSense® LM 285-286 ES ((« LM 281-282 EST ((* LM 285-286 EST **LM**ErgoMax™ _LMErgoMax™ LM 281-282 XSI LM 285-286 XSI LMErgoNorm™ LM 281-282 SI LMErgoNorm™ LM 285-286 SI LM ErgoNorm[™] LM 281-282M SI

MINI LANGER Mini Langers have longer shanks and shorter working ends than standard Langers. Useful in tight interdental spaces. Better access into tight deep pockets and furcations. Mini Langer 1/2 - For premolars and molars in the lower jaw LMErgoSense® LM 281-282M ES LM 2841-282M EST ((* **LM**ErgoMax™ LM 281-282M XSI

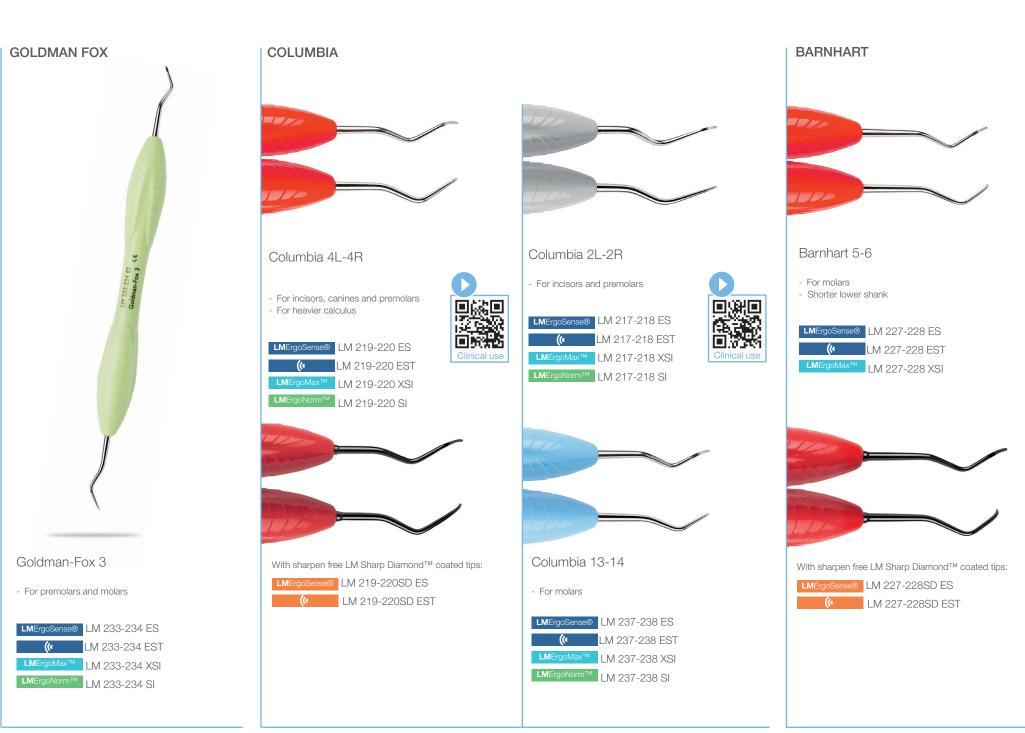


LM 285-286M XSI

LM ErgoNorm™ LM 285-286M SI

LMErgoMax™





DUAL GRACEYS MD CE

LM Dual GraceyTM combines the benefits of a universal curette and a Gracey curette in one. These instruments are designed for the removal of supra and subgingival calculus from all tooth surfaces.

Each LM Dual Gracey[™] tip has two elliptical cutting edges - a mesial and a distal edge. This desing allows for treatment both mesial and distal tooth surfaces. LM Dual Graceys[™] are suitable for vertical, horizontal and oblique scaling techniques.



Design:

- Two elliptical cutting edges
- Rounded tip


LM[™] INNOVATION

LMSyntette[™], the Story of ORIGINAL Dual Gracey

In the late '70s Swedish dentist Leif Ericsson, the head of the Perio Department in Västervik Hospital in Sweden, was challenged by the complexity and number of instruments used during periodontal treatments. *Couldn't there be an easier choice and more versatile instument?*, he thought.

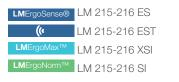
Ericsson analyzed the design and function of the two most popular Graceys - 11/12 and 13/14 - and came up with the innovative idea: a synthesis of two curettes - a Syntette™!

A meeting on the train with founder of LM[™], Finnish dentist Pekka Kangasniemi in '80s, restarted the discussions about the idea for a double-sided Gracey, and a truly universal instrument, the Syntette[™] was conceived.



Syntette™

- A combination of universal curette and Gracey
- 11/12 and Gracey 13/14 curettes - For removal of supra and subgingival calculus
- in premolar and molar areasFor all tooth surfaces



With sharpen free LM Sharp Diamond[™] coated tips:

LM 215-216SD EST

LMErgoSense® LM 215-216SD ES



Mini Syntette™

- Excellent in tight, deep pockets
- Particularly well adapted for use on premolars' and incisors' palatinal and lingual surfaces

LM ErgoSense®	LM 215-216M ES
((LM 215-216M EST
LMErgoMax™	LM 215-216M XSI
LM ErgoNorm™	LM 215-216M SI

With sharpen free LM Sharp Diamond™ coated tips:

LM 215-216MSD EST

LMErgoSense® LM 215-216MSD ES



Syntette™ Anterior SD

- LM Sharp Diamond™ sharpen free coating
- A combination of universal curette and Gracey 1/2 and Gracey 7/8 curettes
- For removal of supra and subgingival calculus in premolar and anterior areas
- For all tooth surfaces





NEW

Mini Syntette[™] Anterior SD

- LM Sharp Diamond[™] sharpen free coating
- A combination of universal curette and Mini Gracey 1/2 and Gracey 7/8 curettes
- For removal of supra and subgingival calculus in premolar and anterior areas
- For all tooth surfaces, excellent in narrow, deep pockets

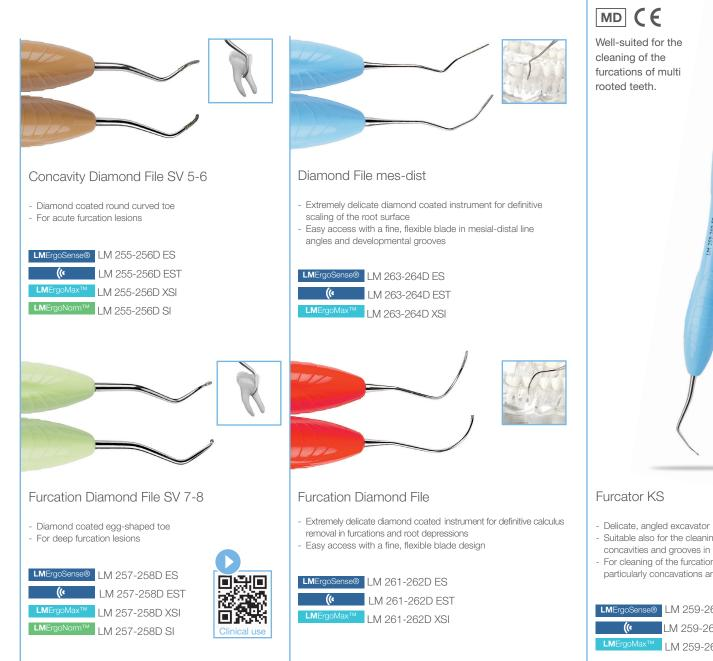
LMErgoSense®	M 275-276MSD ES
--------------	-----------------







Diamond coated files are designed for cleaning deep concave root surfaces in anatomically difficult areas. Can be used with multidirectional strokes.



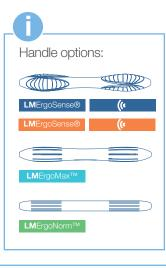




FURCATION INSTRUMENT

- Suitable also for the cleaning of narrow approximal concavities and grooves in incisors and premolars
- For cleaning of the furcation roof and inner surfaces, particularly concavations and grooves in them

LM ErgoSense®	LM 259-260 ES
((*	LM 259-260 EST
LM ErgoMax™	LM 259-260 XSI





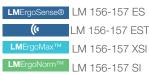
orally inclined

LMErgoMax™

LMErgoNorm™ LM 112-113 SI

LM ErgoSense® LM 112-113 ES LM 112-113 EST LM 112-113 XSI







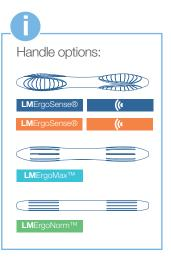
- Excellent grip with elastic silicone coating

SURGICAL HANDLE

- Precise blade control
- Controlled rotation
- Blade position responsiveness maintained
- Controlled movement through tissue
- Fits all blades with fitment No. 3 ((blades 10, 10A, 11, 11K, 11P, 12, 12D, 15, 15C and 15S)

LMErgoHold™ LM 9003





PERIODONTICS – GRACEY CURETTES

GRACEY CURETTES MD (E

Area specific curettes for the removal of deep subgingival calculus. For the finishing of subgingival root surfaces.

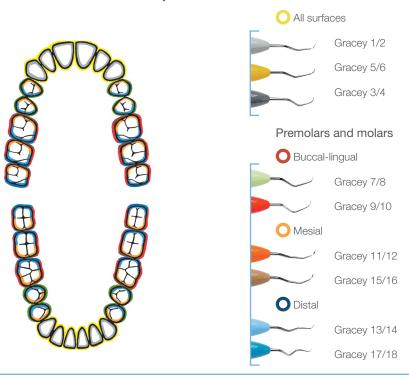


- Design:
- Working surface inclined 20° to the lower shank
- One curved cutting edge (red line)
- Rounded cutting tip

Instrumentation:

Place the tip third or half of the cutting edge of a Gracey curette against the tooth surface. The larger outer curve is always the cutting edge. Make sure that the lower shank is parallel with the tooth surface. For calculus removal apply moderate and for root planing light lateral pressure and activate the curette by using vertical, diagonal or horizontal pull strokes.

Area specific indications for Gracey curettes



STANDARD AND MINI GRACEY

Mini Gracey has longer lower shank and smaller working end than in the standard model. Functions well in deep narrow pockets.






Sharpening of LM-DuraGradeMAX®

steel tips

Incisors

- For incisors and premolars





Mini Gracey 1/2

- For incisors and premolars

LM ErgoSense®	LM 201-202M ES
((*	LM 201-202M EST
LM ErgoMax [™]	LM 201-202M XSI
LM ErgoNorm [™]	LM 201-202M SI

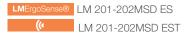


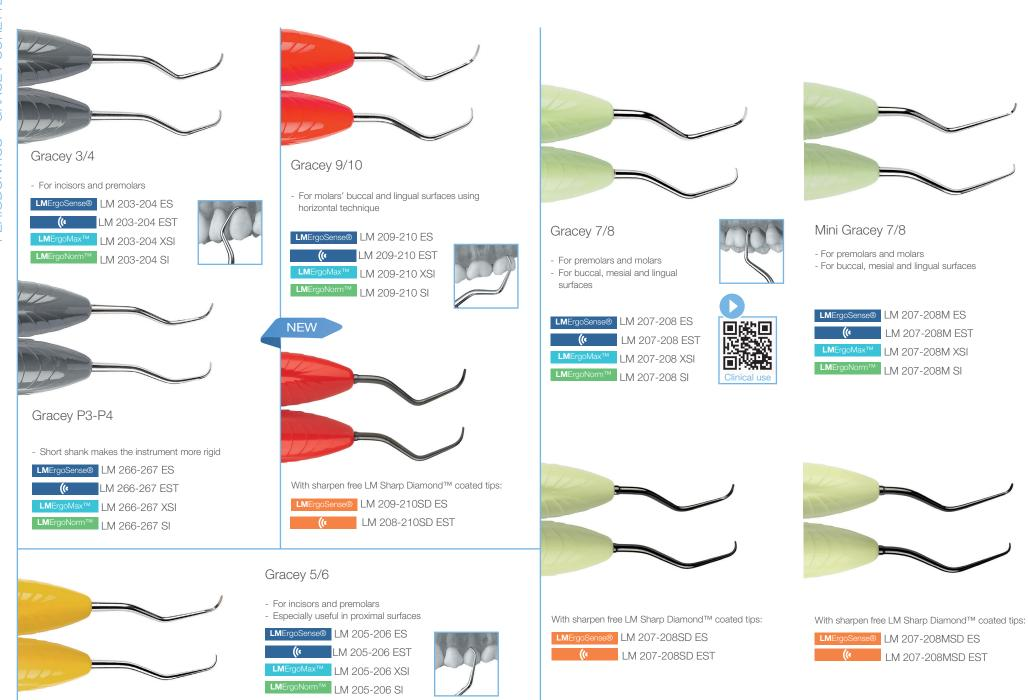
With sharpen free LM Sharp Diamond™ coated tips: LMErgoSense® LM 201-202SD ES (

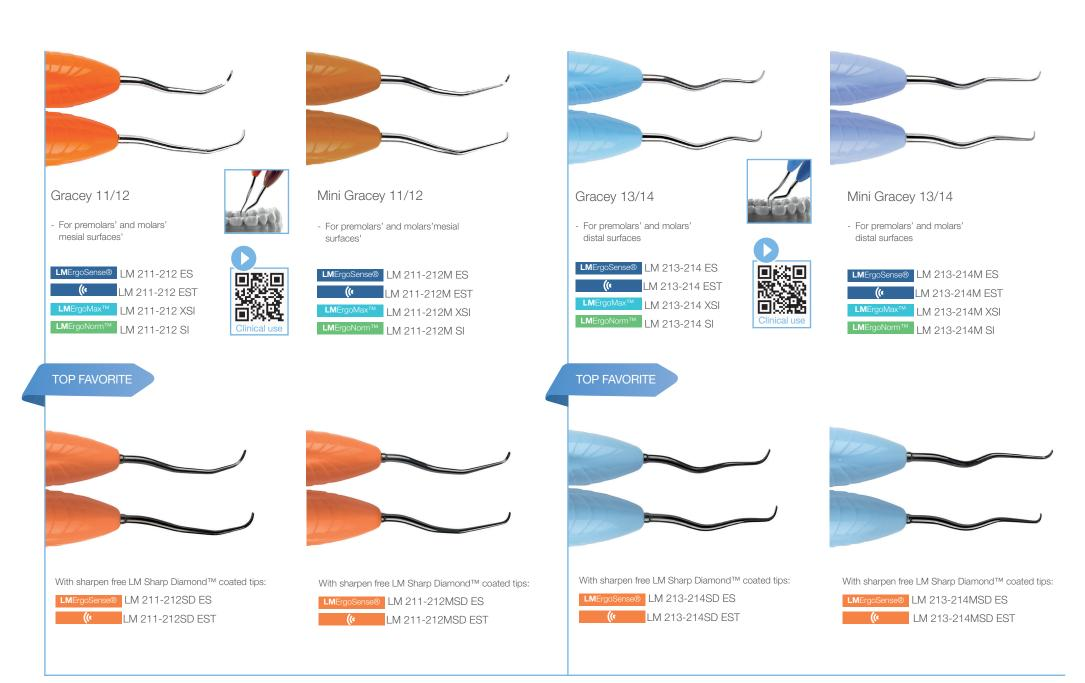
 (
 LM 201-202SD EST

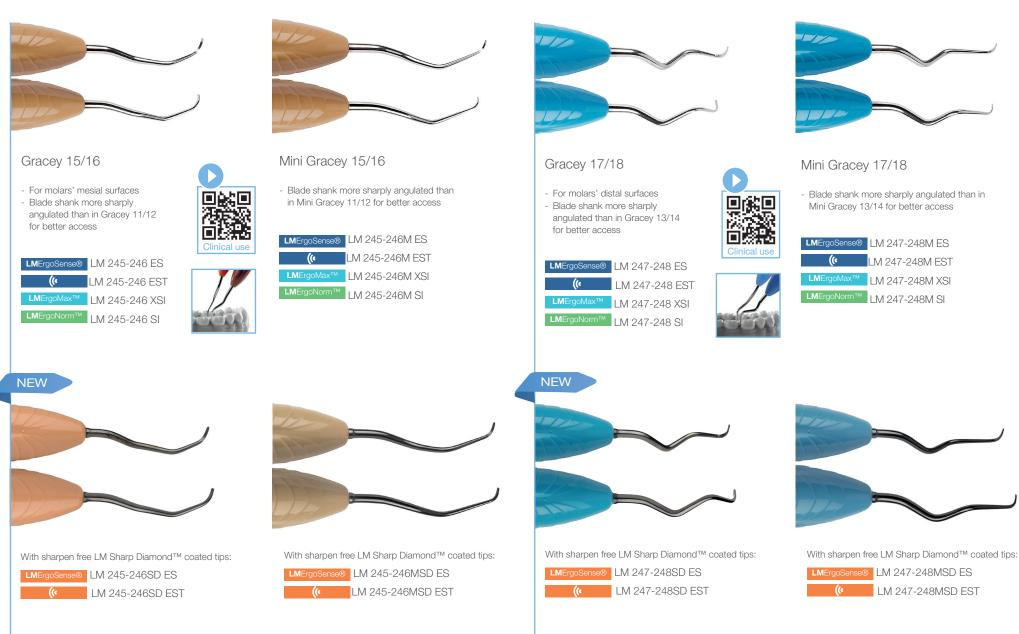


With sharpen free LM Sharp Diamond[™] coated tips:









MACRO GRACEY

Standard model's long working end combined with mini model's longer lower shank. Excellent reach interdentally in deep pockets.


Macro Gracey 5/6

- For incisors and premolars
- Especially useful in proximal surfaces



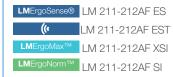
Macro Gracey 7/8

- For premolars and molars
- For buccal, mesial and lingual surfaces



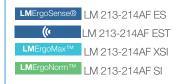
Macro Gracey 11/12

- For premolars' and molars' mesial surfaces



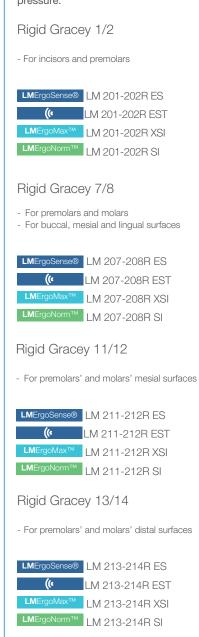
Macro Gracey 13/14

- For premolars' and molars' distal surfaces



RIGID GRACEY

Blade shank thicker and more rigid, and working end slightly wider than in the standard model. Permits the use of greater pressure.



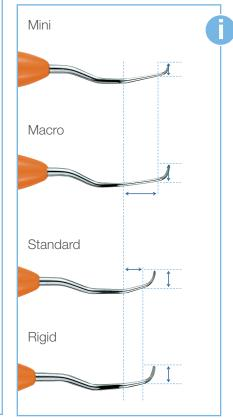
Rigid Gracey 15/16



- Blade shank more sharply angulated than in Gracey 11/12 for better access



The types of Gracey curettes:



ESIAL-DISTAL GRACEY	Combining a mesial and a distal working end in one instrument. Useful when treating one quadrant at a time.	MINI MESIAL-DISTAL GRACEY Mini models have longer lower shank and smaller working end than the standard model. Functions well in deep narrow pockets.	MACRO MESIAL-DISTAL GRACEY Macro models have standard model's long working end combined with mini model's longer lower shank. Excellent reach interdentally in deep pockets.
	Gracey 11/14	Mini Gracey 11/14	Macro Gracey 11/14
	LMErgoSense® LM 211-214 ES	LMErgoSense® LM 211-214M ES	LMErgoSense® LM 211-214AF ES
Il mesial-distal Graceys	LMErgoMax [™] LM 211-214 XSI	LM 211-214M LST	LMErgoMax™ LM 211-214AF XSI
easy to identify which vorking end is mesial and vhich distal.	LM 211-214 X31 LM 211-214 SI	LM 211 211 M Xol	LMErgoNorm™ LM 211-214AF SI
			Macro Gracey 12/13
	Gracey 12/13	Mini Gracey 12/13	LMErgoSense™ LM 212-213AF ES
Distal			(LM 212-213AF ES (LM 212-213AF ES
	LMErgoSense® LM 212-213 ES	LMErgoSense® LM 212-213M ES	LMErgoMax TM LM 212-213AF XSI
2	(LM 212-213 EST LMErgoMax [™] LM 212-213 XSI	LM 212-213W EST LM 212-213W XSI	LMErgoNorm™ LM 212-213AF SI
GRA LL	LMErgoMax [™] LM 212-213 XSI LMErgoNorm [™] LM 212-213 SI	LMErgoNorm™ LM 212-213M SI	
Mesial	Gracey 15/18	Mini Gracey 15/18	
	LMErgoSense® LM 245-248 ES	LMErgoSense® LM 245-248M ES	
	(¢ LM 245-248 EST	(« LM 245-248M EST	
	LMErgoMax™ LM 245-248 XSI	LM 245-248M XSI	Handle options:
	LMErgoNorm™ LM 245-248 SI	LMErgoNorm™ LM 245-248M SI	
	Gracey 16/17	Mini Gracey 16/17	LMErgoSense® ((t LMErgoSense® (t
L		LMErgoSense® LM 246-247M ES	
	LMErgoSense® LM 246-247 ES	(* LM 246-247M EST	LMErgoMax TM
	(€ LM 246-247 EST LMErgoMax [™] LM 246-247 XSI	LMErgoMax TM LM 246-247M XSI	
	LM 246-247 XSI LMErgoNorm™ LM 246-247 SI	LMErgoNorm™ LM 246-247M SI	

EXCHANGEABLE TITANIUM TIPS FOR IMPLANTS

LMErgoMix[™]

A great instrument series for implant maintenance. The LM-ErgoMix[™] structure ensures excellent tactile sensitivity and optimal rigidity.

LM-ErgoMix[™] hand instrument series offers the dental team a specially economical, ecological and ergonomic alternative. Whenever there is a need for a tip replacement the lock grip is opened, a new tip is inserted and the lock grip is closed again. No extra tools are needed.

Use LM-ErgoMix[™] instruments in the normal way, clean and sterilize it like any other instrument. The sealed construction guarantees high level hygiene.

Benefits of retipping:

- Always sharp instruments
- Minimizes waste
- Enables personalized tip combinations.





- For premolars' and molars' distal surfaces

LM-ErgoMix[™] spare parts

Spare handle	
LM-ErgoMix™ handle dark grey	LM 9011 EM
Spare lock grips	
Orange	LM 9020 EM
Light blue	LM 9021 EM
Grey	LM 9022 EM
Yellow	LM 9023 EM
Dark grey	LM 9024 EM
Red	LM 9025 EM
Spare titanium tips	
Spare titanium tips Implant Mini Universal Curettel L	LM 283MTi EM
	LM 283MTI EM LM 284MTI EM
Implant Mini Universal Curettel L	
Implant Mini Universal Curettel L Implant Mini Universal Curette R	LM 284MTI EM
Implant Mini Universal Curettel L Implant Mini Universal Curette R Implant Mini Gracey 1	LM 284MTI EM LM 201MTI EM
Implant Mini Universal Curettel L Implant Mini Universal Curette R Implant Mini Gracey 1 Implant Mini Gracey 2	LM 284MTI EM LM 201MTI EM LM 202MTI EM
Implant Mini Universal Curettel L Implant Mini Universal Curette R Implant Mini Gracey 1 Implant Mini Gracey 2 Implant Mini Gracey 11	LM 284MTI EM LM 201MTI EM LM 202MTI EM LM 211MTI EM

PERIODONTAL INSTRUMENT SETS







I M-PerioSet 1



Includes: LM-Servo™ 5 cassette, Mini Sickle, Curette McCall 17-18, Gracey 1/2, Gracey 11/12, Gracey 13/14

LM-PerioSet 2



LMErgoMax[™] LM 6682 XSI

Includes: LM-Servo™ 8 cassette, Mini Sickle, Curette McCall 17-18, Gracey 1/2, Gracey 9/10, Gracey 11/12, Gracey 13/14, Mini Gracey 15/16, Mini Gracey 17/18

LM-PerioKit



Exclusively selected by Dr. Giano Ricci / Style Italiano

Includes: Implant Mini Universal curette, Concavity File SV 5-6, Mini Gracey 13-14, Mini Gracey 11-12, Mini Gracey 7-8, McCall 17S-18S, North Carolina Probe, Furcation Probe, LM-Servo[™] 8 cassette



C The LM-PerioKit by Style Italiano contains the essentials for the best possible therapy.

Instruments have been selected in the spirit of Style Italiano whose philosophy is to make treatment feasible, teachable, repeatable. Periodontal therapy too can follow this approach. It's my feeling that, in the best interest of his patients, every practitioner should be able to properly execute non surgical therapy, crown lengthening procedures, free gingival grafts, simpler surgical root coverages."


> Giano Ricci MD. DDS. MScD.





SPOON EXCAVATORS



For the removal of softened carious dentin and temporary fillings.







Design:

Round working end Curved cutting edge



Round Excavator, 1.0 mm

LMErgoSense®	LM 61-62 ES
((1	LM 61-62 EST
LM ErgoMax™	LM 61-62 XSI
LM ErgoNorm™	LM 61-62 SI



Round Excavator, 1.5 mm

LM 63-64 ES
LM 63-64 EST
LM 63-64 XSI
LM 63-64 SI



Round Excavator, 2.0 mm

LM ErgoSense®	LM 65-66 ES
((1	LM 65-66 EST
LM ErgoMax™	LM 65-66 XSI
LM ErgoNorm™	LM 65-66 SI

TRIPLE-ANGLED BACK ACTION EXCAVATORS



Cariology:

- For removing carious dentin
- For undermining enamel during tissue-saving preparations
- For the horizontal finishing of outer cavity margins

Periodontics:

- For the removal of calculus from hard to reach areas such as the lower anterior lingual surfaces
- For the depuration of concave root grooves and furcations

Surgery:

For the removal of granulation tissue in connection with apical resections, flap operations, or extractions



Design:

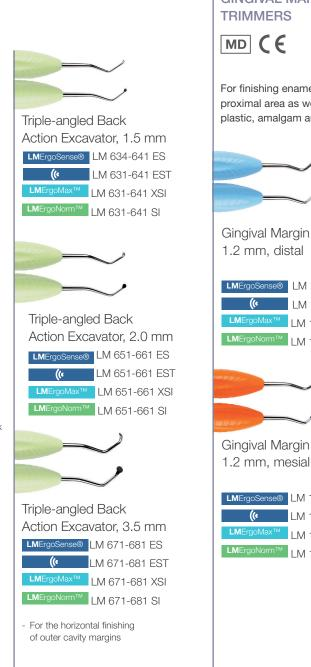
- Round working end and curved cutting edge
- Shank angulations ease treatments on hard to reach buccal, distal, and lingual surfaces

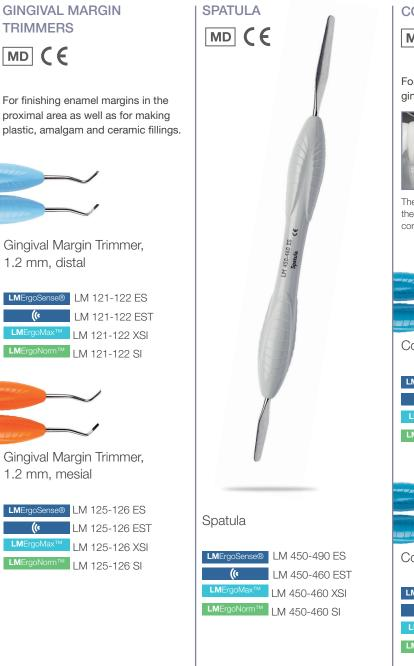
MATERIALS

FILLING









CORD PACKERS

For packing retraction cord into the gingival pocket.



The bent blade enables getting around the tooth as well as the packing of the cord using vertical motions.




Cord Packer, 2.0 mm





Cord Packer, 2.6 mm



LM 476-477 EST

I M 476-477 XSI

LM 372-373 EST

LM 372-373 XSI

BASE CARRIERS

For carrying base or thin liner to dentin surfaces.











- Tip (30) can be bent into the desired form, allowing for easier access to hard to reach areas



Base Carrier - Condenser, rigid LMErgoSense® LM 30H-34 ES LM 30H-34 EST ((e LMErgoMax™ LM 30H-34 XSI LMErgoNorm™ LM 30H-34 SI

PLUGGERS

For packing all types of filling materials.





Plugger, cylindrical, 1.0-1.5 mm LMErgoSense® LM 340-360 ES LM 340-360 EST ((* LMErgoMax[™] LM 340-360 XSI LMErgoNorm[™] LM 340-360 SI

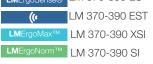


Plugger, cylindrical, 1.2-2.0 mm LMErgoSense® LM 350-380 ES

((* LM 350-380 EST LMErgoMax[™] LM 350-380 XSI LMErgoNorm™ LM 350-380 SI



Plugger, cylindrical, 1.8-2.5 mm LMErgoSense® LM 370-390 ES





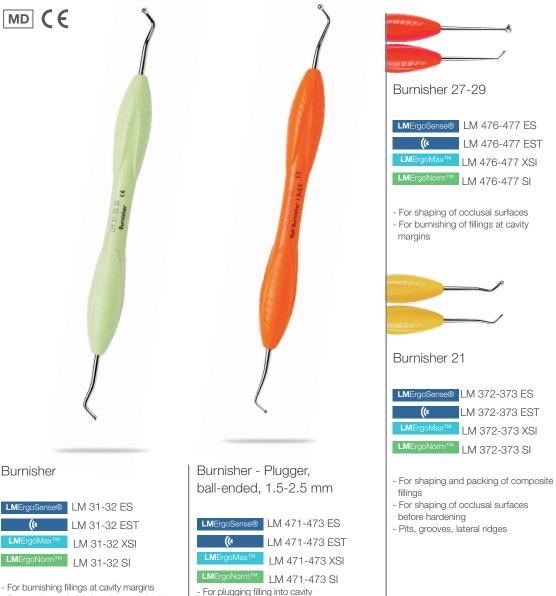
and finishing of fillings.



Burnisher

- For packing and shaping of composite fillings

- For packing of inlay-/onlay fillings

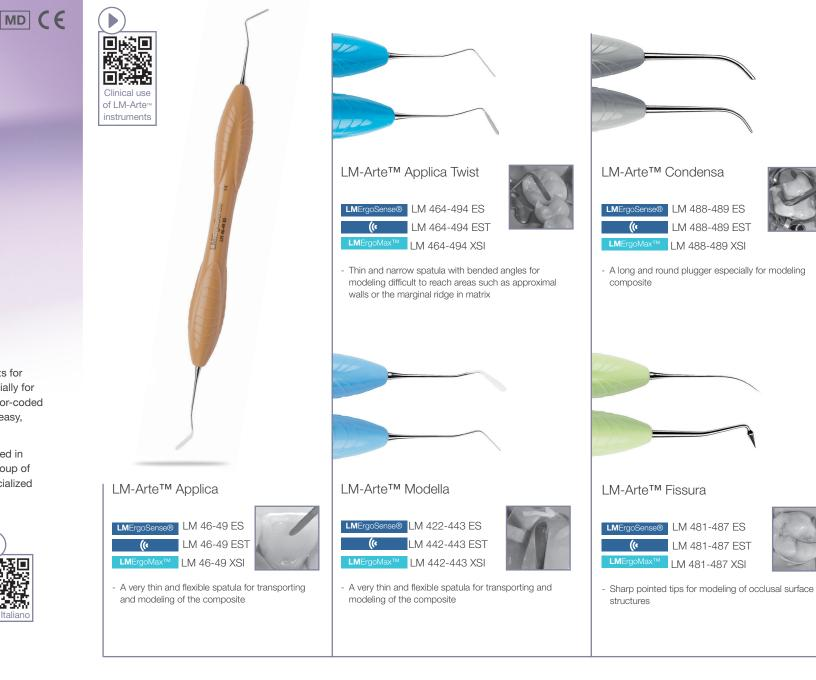


- For polishing

- For plugging and shaping of composite fillings



INSTRUMENTS FOR AESTHETIC RESTORATIONS



STYLEITALIANO SHADE GUIDES

LM-Arte[™] is a set of innovative instruments for aesthetic restorations and designed especially for composite layering. Each instrument is color-coded and named by its main function to enable easy, efficient and quick restorative treatments.

LM-Arte[™] instruments have been developed in co-operation with Style Italiano, a study group of passionate clinicians and researchers specialized in aesthetic restorative dentistry.



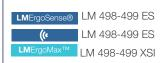
Founders of Style Italiano, Walter Devoto DDS and Angelo Putignano MD, DDS.

LMArte[™]





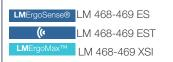
LM-Arte[™] Posterior Misura



For horizontal and vertical measuring of thickness of composite layers on the posterior restorations
The fork shaped tip allows measuring and modeling of the composite wall with the presence of a matrix

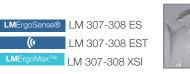


LM-Arte™ Cusp Misura



- Unique instrument for estimating cusp thickness and height for evaluating the need for cusp preparation when performing adhesive restorations.

LM-Arte™ Eccesso



- For the removal of composite and bonding residue

LM-ARTE™ SOLO

NEW

LM-Arte[™] Solo instruments are ideal for simplifying your daily cases: with just two instruments, you can perform most of your high-end anterior and posterior restorations.

Read more at www.lm-dental.com/LM-Arte

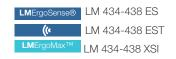


LM-Arte[™] Solo Anterior

LM ErgoSense®	LM 431-433 ES
((*	LM 431-433 EST
LM ErgoMax™	LM 431-433 XSI

 For high-end esthetic anterior restorations
 Rounded and straight spatulas are designed for modeling anterior teeth, especially labial surfaces

LM-Arte™ Solo Posterior



- For high-end posterior composite restorations

- The plugger end is designed for bulk filling and composite material modeling
- The sharp end enables contouring of the occlusal surface anatomy

LMArte™



LM-GENGIVA™

MD CE



LM-Gengiva™ gingival retracting kit



Includes:


- LM-Gengiva™ / LM-MultiHolder™ PK III hand instrument(see more on page 46)
- LM-Gingival Retractors (blue) for establishing optimum working conditions for procedures at the gum line. Assortment package of three sizes include circa 90 pieces, 30 pcs/size): S for incisors, M for premolars and XL for molars
- LM-MultiLever™ for the removal of disposable gingival retractors

LM-MULTIHOLDER[™] SYSTEM

MD (F

LM-MultiHolder™ instruments and different kinds of replaceable plastic working ends – a real multi-function instrument!

Angle options allow for easy access to even the more complex areas. Optimal combination of steel and plastic: the steel shank is rigid and only the working end will flex, when required



retracting kit, see page 45



LM-MultiHolder[™] IntroKit Introkit contains LM-MultiHolder™ instruments PK I and PK II (XSI or ES), LM-MultiLever[™] and samples of all available working ends.

There are a total of 44 working ends, 4 for each size of each working end.

LM 7555K ES LM 7555K XSI

You may order LM-MultiHolder™ IntroKit sample package also separately: LM 7555





LM-Contact Formers

cavity, circa 60 pcs / package

Disposable

LM 7622 XS

LM 7624 S

LM 7626 M

LM 7628 L

Transparent tip for making correctly

Suitable for use with all matrices

Will not stick to composite fillings

Four sizes corresponding to the size of the

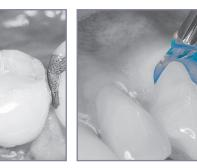
LM 7620 Assortment package ca 120

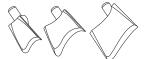
pcs (30 pcs / size)

formed and tight approximal contact.

LM 7550

- For the removal of plastic working end





LM-Gingival Retractors (blue) For establishing optimum working conditions for procedures at the gum line.

Disposable

Three sizes. circa 60 pcs / package LM 7502 S for incisors LM 7504 M for premolars LM 7506 XL for molars LM 7500 Assortment package circa 90 pcs (30 pcs / size)



LM-Cervical Matrices

For making anatomically correct fillings at the gum line.

- Protects from moisture
- Prevents air bubbles
- Disposable

Four models for different size and shape, circa 60 pcs / package LM 7602 for incisors LM 7604 for canines and premolars

- LM 7606 for small molars
- LM 7608 for large molars
- LM 7600 Assortment package circa 120 pcs (30 pcs / size)

RESTORATION - LM-MULTIHOLDERTM SYSTEM

LM DARK DIAMOND™ NON-STICK COATED INSTRUMENTS

MD CE

LM Dark Diamond[™] instruments with non-stick coating for easy placing and contouring of composite resins. The diamond like coating reduces the stickiness and allows pleasant and precise restorative instrumentation.



- LM Dark Diamond[™] features:
- Exclusive diamond like coating
- Hard surface
- Smooth surface
- Dark color coating
- LM-ErgoSense® handle
- Non-stick placement and sculpting of the composite resinNot sensitive to scratches
- Easy to clean
- Maximum contrast against the filling & minimal reflections
- Extreme precision and feel

Benefits:

LM Dark Diamond[™] instruments can be cleaned and sterilized similarly to all other LM[™] instruments.

LM Dark Diamond[™] coating makes the surface of the tip extremely smooth and hard and allows for non-stick application and modeling of composite.

Burnisher



LM Dark Diamond[™] non-stick coating
 For packing and modeling composite

NON-STICK COATING

Mini Spatula

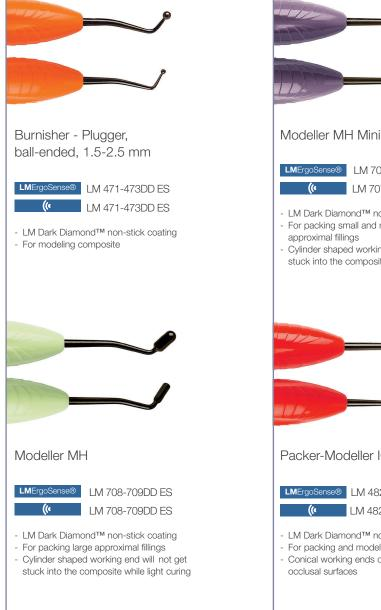
lle

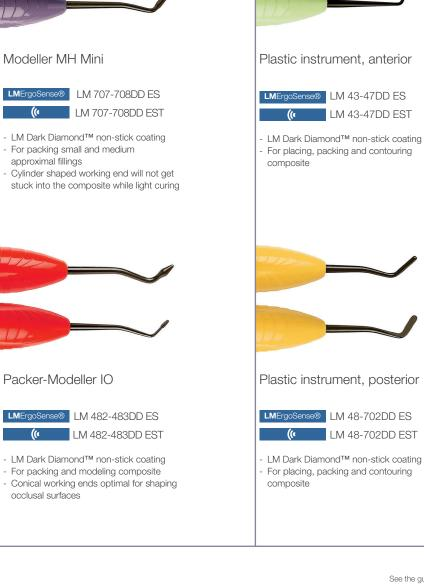
LMErgoSense® LM 444-445DD ES

- LM Dark Diamond™ non-stick coating

- For placing and contouring composite

LM 444-445DD EST







Handle options:

LMErgoSense®

LMErgoNorm[™]

Ш

FOR COMPOSITES MD CE





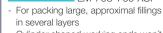


 Modeller MH

 LMErgoSense®
 LM 708-709 EST

 (
 LM 708-709 EST

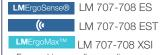
 LMErgoMax[™]
 LM 708-709 XSI



- Cylinder shaped working ends won't get stuck into the composite while light curing
- For pressing the matrix band in place while curing



Modeller MH Mini



- For packing small or medium approximal fillings in several layers
- Cylinder shaped working ends won't get stuck into the composite while light curing
 For pressing the matrix band in place while





 Packer-Modeller IO p

 LMErgoSense®
 LM 482-702 ES

 (c
 LM 482-702 EST

 LMErgoMax™
 LM 482-702 XSI

 LMErgoNorm™
 LM 482-702 SI

 - Combination instrument

for premolars



Packer-Modeller IO


LMErgoSense® LM 482-483 ES

(ඥ LM 482-483 EST MErgoMax™ LM 482-483 XSI



- Conical working ends, which are exceptionally well-suited e.g. to shaping of occlusal surfaces and to packing of all kinds of plastics
- Composites do not stick to the highly polished blades










 For placing, packing and contouring composite



Plastic Instrument, posterior LMErgoSense® LM 48-702 ES (← LM 48-702 EST LMErgoMax[™] LM 48-702 XSI LMErgoNorm[™] LM 48-702 SI - For placing, packing and contouring composite




CARVERS MD CE

For shaping of filling material to fit the anatomy of tooth, and for removal of soft excess.

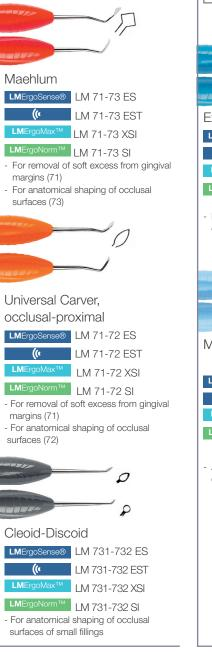


LMErgoSense®	LM 741-751 ES
((*	LM 741-751 EST
LM ErgoMax™	LM 741-751 XSI
LM ErgoNorm™	LM 741-751 SI

- For proximal and cervical surfaces



- For interdental spces, contact surfaces









LM-ENDOMAX™

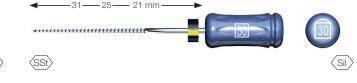
MD (€

LM[™]'s endodontic hand files with large handles are supreme in ergonomics.

Soft and thick silicone handle improves the grip and makes filing and rotating more comfortable. LM-EndoMax files and reamers adhere to the contour of the canal, cleaning all surfaces evenly and effectively.

- Improved tactile sensitivity
- Greater working comfort
- Improved torque and force transmission
- Visible identification labels
- Color coding according to ISO specifications

← 31 — 25 — 21 mm → (SSt) (Sil)



LM-EndoMax[™] Reamers

LM™'s reamers have loosely twisted and flexible triangular cross-section instrument blades. The instrument is primarily designed for the apical preparation of straight canals, which is why the blade can also be used for cutting. For this instrument, a rotating preparation motion is the most effective.

				Individual packages (pcs/pack.)
008	300821	300825	300831	6
010	301021	301025		6
015	301521	301525		6
020	302021	302025	302031	6
025	302521	302525	302531	6
030	303021	303025	303031	6
035	303521	303525	303531	6
040	304021	304025	304031	6
045	304521	304525	304531	6
050	305021	305025	305031	6
055	305521	305525	305531	6
060	306021	306025	306031	6
070	307021	307025	307031	6
080	308021	308025	308031	6
015-040	3015-04021	3015-04025	3015-04031	6*
045-080	3045-08021	3045-08025	3045-08031	6**

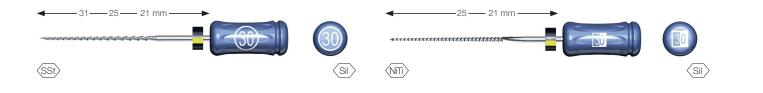
*Assortiment 015-040 includes: 015, 020, 025, 030, 035, 040 **Assortiment 045-080 includes: 045, 050, 055, 060, 070, 080

LM-EndoMax™K-files

LM™'s K-Files have an extremely flexible triangular profile blade. The larger cutting angle enhances instrument use compared to a similar square profile instrument. Preparation waste can also be removed from the canal more easily, because there is more room in the instrument threads. The threads are tightly spaced and the tip is sharp, making the instrument ideally suited to the preparation of straight canals using filing and rotating motions. Small sizes (006 - 015) can also be used in preparation of curved canals. A short, back-and-forth preparation motion is most effective for the instrument.

006	200621	200625	200631	6
008	200821	200825	200831	6
010	201021	201025	201031	6
015	201521	201525	201531	6
020	202021	202025	202031	6
025	202521	202525	202531	6
030	203021	203025	203031	6
035	203521	203525	203531	6
040	204021	204025	204031	6
045	204521	204525	204531	6
050	205021	205025	205031	6
055	205521	205525	205531	6
060	206021	206025	206031	6
070	207021	207025	207031	6
080	208021	208025	208031	6
015 - 040	2015-04021	2015-04025	2015-04031	6*
045 - 080	2045-08021	2045-08025	2045-08031	6**

*Assortiment 015-040 includes: 015, 020, 025, 030, 035, 040 **Assortiment 045-080 includes: 045, 050, 055, 060, 070, 080



LM-EndoMax[™] Hedstroems

The blade on LM™'s Hedstroem files is milled instead of twisted like on other root canal instruments. Especially well suited to procedures where space is made for the root canal orifice (coronal flare). Hedstroem files are only intended for use with filing, back-and-forth preparation motions.

LM-EndoMax™ NiTi Files

The material used for NiTi files differs from that used for K-files, where as the file form is the same on both. NiTi (Nickel-Titanium) is an elastic material, which will return to its original shape after bending or deformation. The instrument tip is not used for cutting, which makes LM™'s NiTi instruments ideal for the preparation of curved canals. Both a filing and rotating preparation motion are suitable for these instruments.

	008	400821	400825		6
	010	401021	401025	401031	6
	015	401521	401525	401531	6
	020	402021	402025	402031	6
	025	402521	402525	402531	6
	030	403021	403025	403031	6
	035	403521	403525	403531	6
	040	404021	404025	404031	6
	045	404521	404525	404531	6
	050	405021	405025	405031	6
	055	405521	405525	405531	6
	060	406021	406025	406031	6
	070	407021	407025	407031	6
	080	408021	408025	408031	6
(015 - 040	4015-04021	4015-04025	4015-04031	6*
(045 - 080	4045-08021	4045-08025	4045-08031	6**

015	501521	501525	6
020	502021	502025	6
025	502521	502525	6
030	503021	503025	6
035	503521	503525	6
040	504021	504025	6
045	504521	504525	6
050	505021	505025	6
055	505521	505525	6
060	506021	506025	6
015-040	5015-04021	5015-04025	6*

*Assortiment 015-040 includes: 015, 020, 025, 030, 035, 040

*Assortiment 015-040 includes: 015, 020, 025, 030, 035, 040 **Assortiment 045-080 includes: 045, 050, 055, 060, 070, 080

52



tips facilitate the location and opening of root canals to provide access for proper preparation instruments.



Root Canal Explorer

((e

LMErgoSense® LM 27-28 ES

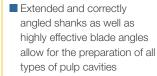
LMErgoMax[™] LM 27-28 XSI

LMErgoNorm™ LM 27-28 SI

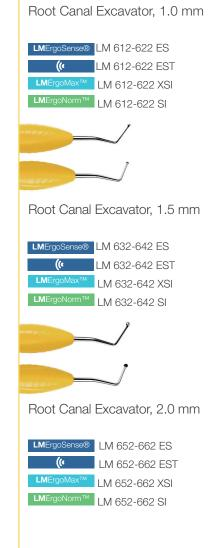
LM 27-28 EST

Important! Only use the instruments for the purpose which they are intended!




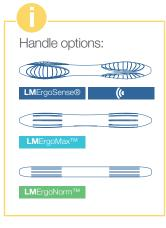


Effective for the cleaning of pulp chambers and location of root canals as well as the removal of temporary fillings



ENDO SPREADERS MD CE For the compacting of root canal filling materials during lateral condensation. Endo Spreader 0.4 mm LMErgoSense® LM 24 ES LM 24 EST LMErgoMax[™] LM 24 XSI Endo Spreader 0.23 mm LMErgoSense® LM 22 ES LM 22 EST ((* LMErgoMax[™] LM 22 XSI ENDO PLUGGER MD CE For the vertical plugging of root canal fillings. Endo Plugger, 0.5 - 1.0 mm





EXTRACTION

BEST PRODUCT

Extract with confidence & luxate atraumatically

Familiar LM[™] ergonomics and tactile sensitivity also in extracting instruments

- Ergonomic design
 comfortable to hold and easy to rotate
- Secure LM-ErgoTouch[™] surface - light, non-slip grip
- Well-balanced
- controlled grip
- Lightweight
 less strain on the hands
- Clear color-coding
 easy identification
- LM-DuraGradeMAX® supersteel - strong and sharp blades
- Tight seam at blade juncture
 hygienic



Best Product 2014, Dental Product Shopper



Luxating instruments for atraumatic extraction.

LM-LiftOut[™] instruments allow tooth extraction to be done as atraumatically as possible. This is important in order to enable rapid healing and future implant placement. The thin tip of the instrument is introduced into the periodontal space and slowly advanced toward the apex of the root while twisting the instrument gently back and forth. LM-LiftOut[™] is not suitable for use as an elevator.



LM 812430T



LM 812440T

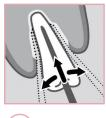
LM 812450T

LM-SLIMLIFT™



Luxating instruments designed for extremely narrow places.

LM-SlimLift[™] instruments are especially designed to reach places you cannot go with traditional luxating instruments. It allows tooth extraction to be done as atraumatically as possible. This is important in order to enable rapid healing. The extremely fine tip of the instrument is introduced into the very narrow periodontal space. The instrument is slowly advanced towards the apex of the root while turning the instrument gently back and forth. The LM-SlimLift™ is not suitable for use as an elevator.







MAINTENANCE



Cassette LM 810001

LM™ extraction instruments are supplied in a convenient cassette that protects both the instrument and the handler during the maintenance cycle. The cassette keeps the instrument from puncturing the sterilization pouch, so sterility is more likely to be assured.

- The cassette can be color-coded

- The cassette is compatible with LM-ServoMax™ tray

Sharpening stone LM 818002

Sharpen the extractors occasionally using the round sharpening stone as a simple and quick way to keep them in top condition and always ready to use.

- Suitable for LM-SlimLift™, LM-LiftOut™, LM-TwistOut™ and LM-RootOut™ instruments

LM-TWISTOUT™



Elevators for forceful extraction.

LM-TwistOut[™] instruments are suitable for tooth extraction in situations where strong force or torque must be applied.









INSTRUMENTS FOR IMPLANT POSITIONING

P C € Optimal implant insertion

Guiding for correct mesio-distal implant insertion

LM[™] Implant Misura MR instruments help positioning the first spiral drill at a correct distance from the pillar i.e. implant or natural element adjacent to the implant and respecting the bone biology.

This results in correct amount of bone between the implant and the tooth, so that the bone crest remains stable over time. Once the biology is respected and the case is spaced correctly, a long lasting esthetic result is established.



Implant adjacement to a natural element





Implant adjacent to another implant in edentulous arch

LM™ Implant Misura MR by STYLEITALIANO

The instruments are designed by Marco Redemagni MD, DDS. Style Italiano[™] is a study group of passionate clinicians and researchers specialized in aesthetic restorative dentistry.



"These instruments are really essential when it comes to positioning the first drill"

Marco Redemagni MD, DDS

More information at www.styleitaliano.org and www.facebook.com/styleitaliano.

For more details and clinical information about LM™ Implant Misura MR, please scan the QR.



Markings on the tip facilitate checking bucco-lingual position of the implant drilling.

Choosing the correct size

The instruments are available in different diameters. Each instrument has a larger tip for insertion of adjacent implants and and a smaller tip for spacing an implant from a natural element.

Choose the right instrument size based on the implant diameter:

Instrument color	1.5 mm	Initial drill Ø 1.5 mm 2.0 mm Implant Ø		e in mm Implant - Implant		
Gray	3.4–3.5	4.0	3.0	5.0		
Green	c 3.75	4.25	3.1	5.3		
Yellow	4.0-4.1-4.15	4.6	3.3	5.6		
Orange	4.3	4.8	3.4	5.8		
Blue	4.8-4.85	5.35	3.7	6.3		



LM-Activator™ - Early orthodontic intervention

LM-ActivatorTM is a prefabricated appliance for supporting healthy growth and development of the face and jaw. The ideal time for treatment with LM-ActivatorTM is in early mixed dentition when the first teeth are changing. By intervening early, the need for further treatment can be significantly reduced and even eliminated. Research indicates that malocclusions in deciduous dentition persist and tend to become more severe as the dentition develops. LM-ActivatorTM provides soft guidance to teeth and jaws when needed.

How does LM-Activator[™] work?

■ When the teeth are changing, LM-Activator[™] gently guides the teeth and jaw towards a healthy growth.

■ LM-Activator[™] aligns teeth, activates mandibular growth and expands the arch perimeter in mixed dentition.

■ LM-ActivatorTM corrects and aligns sagittal and vertical relationships simultaneously - no separate phases are needed. The occlusion can be controlled in a 3-dimensional way.

■ A large number of different model and size combinations makes it possible to select an LM-Activator[™] appliance that is appropriate for the patient.

Scan the QR and watch the video for LM-Activator™ introduction.





Gently guiding the growth of erupting teeth and growing jaws can be compared to trimming and supporting a young plant. Guiding to a healthy growth path early and along the growth is more gentle and the outcome will be more natural.





"The appliance has many advantages. Most importantly, early treatment with LM-Activator™ will stop the development of the malocclusions, thereby preventing the malocclusion to become more severe. For children, LM-Activator™ is easy to use. The treatment is easy and straightforward, and the treatment outcome more natural."

Professor Emeritus Juha Varrela, DDS, PhD, Specialist in Orthodontics, Institute of Dentistry, University of Turku, Finland



Scan the QR and watch the video about LM-Activator™

GROWING HAPPY SMILES

Advantages for TREATING PATIENTS with LM-Activator™

 $\sqrt{}$ Corrects efficiently different malocclusions.

Suitable for treating overjet, overbite, deepbite, open bite, crowding, Class II and dental anterior crossbite i.e. inverted incisors. Sagittal and vertical relationships can be corrected simultaneously¹.

✓ Cost-effective. Single treatment phase with simultaneous alignment, leveling and anteroposterior correction instead of separate stages.

✓ Clinically and scientifically proven. The treatment method is supported by evidence from cohort controlled and RCT research results.

✓ Reduced treatment complexity. A large assortment of models makes it possible to select the appropriate appliance for the patient. Treatment can be started immediately.

√ Models for alternative arch forms. Narrow model for standard and regular arch widths, and Wide for wider arch forms.

✓ Enhanced durability. Model with reinforcement in incisal area for improved durability, e.g. for deep bite cases.



"Our results showed distinct improvements in overjet, overbite, sagittal molar relationship, and crowding in the treated subjects."

Myrlund R., et al. One year treatment effects of the eruption guidance appliance in 7- to 8-year -old children: a randomized dilincal rital. European Journal of Orthodontics, 2015;37(2):128-134. https://doi.org/10.1033/ejo/cjuD14



"An advantage of the eruption guidance appliance is that it not only guides the eruption of the teeth but also simultaneously acts on the transversal, sagittal, and vertical relationships of both dental arches."

Keski-Nisula, K., et al. J. Orthodontic intervention in the early mixed dentition: A prospective, controlled study on the effects of the eruption guidance appliance. AM J of Orthodontics and Dentotacial Orthopedics, 2008:133(2), 254-260. https://doi.org/10.1016/j.ajodo.2006.05.039



"As a result of the EGA treatment, the sagittal relationship was corrected from Class II to Class I in 86% of the cases during the active treatment, and it showed further improvement posttreatment. At the age of 16.7 years, 98% of the treatment children, who all had a Class II relationship at the onset of the early mixed dentition, had a Class I relationship."

Keski-Nisula K., et al. Class II treatment in early mixed dentition with the eruption guidance appliance: effects and long-term stability. European Journal of Orthodontics, 2020;42(2):151-156. https://doi.org/10.1093/ejo/dp092

Safety and comfort FOR THE PATIENT

✓ Made of medical-grade silicone. Flexible by nature and comfortable for the patient.

✓ No additives. No coloring agents, phtalates, softeners, latex, bisphenol-A or fragrance agents.

✓ Safe and fully biocompatible. The use is safe for the patient. The silicone material is tested in accordance with ISO 10993 requirement of 30 days permanent contact with mucous membranes.

✓ Hygienic. Daily rinse with water is enough. Can be disinfected by boiling.

✓ Evidence based treatment method. The treatment method proven by research results, and the appliance has been used by hundreds of thousands of patients around the world. ✓ Removable and used while sleeping. Patient can eat any food normally, exercise and do any sport, and no metal wire adjustments or emergency visits needed due to broken metal parts.

 $\checkmark\,$ Feels comfortable. Anatomically designed and rounded tooth slots.

 $\sqrt{\text{Gentle on teeth. Soft silicone is gentle on teeth and comfortable for the patient.}}$

✓ Simple and easy treatment. No separate treatment phases but simultaneous alignment, leveling and anteroposterior correction reducing treatment complexity.

INDICATIONS - when to use LM-Activator™?

LM-ActivatorTM has proven to be effective in treatment of different malocclusions at different dental stages. Evaluating the dentoalveolar, skeletal and functional characteristics is an essential part of selecting patients for LM-ActivatorTM treatment. A thorough case-by-case analysis of the patient's malocclusion and its severity as well as of the patients motivation is needed.

The ideal time for treatment with LM-Activator[™] is in early mixed dentition when the first teeth are changing. Use of LM-Activator[™] is recommended to align teeth, activate mandibular growth and expand the arch perimeter. The chart below provides a demonstrative guideline for case selection.

		Deciduous dentition	Early mixed dentition	Late mixed dentition	Early permanent dentition
Excess overjet, excess overbite, deep bite	Severe				
	Moderate				
	Mild				
Anterior crowding (incisors and canines)	Severe				
	Moderate				
	Mild				
Dentoalveolar anterior crossbite of 1-2 teeth	Severe				
	Moderate				
	Mild				
Rotated anterior teeth	Severe				
	Moderate				
	Mild				
Class II	Severe				
	Moderate				
	Mild				
Scissorsbite / Complete mandibular posterior lingual	Severe				
crossbite (i.e. mandibular posterior teeth completely	Moderate				
on the lingual side of the maxillary posterior teeth)	Mild				
Gummy Smile (Treatment start before the eruption	Severe				
of permanent maxillary central incisors)	Moderate				
	Mild				
Open bite	Severe				
(High model recommended)	Moderate				
	Mild				

The treating doctor is solely responsible and liable for diagnosis, treatment, and evaluating whether treatment with LM-ActivatorTM, LM-TrainerTM or any other LM-DentalTM's product is appropriate for a specific patient, and for the outcome of any treatment with LM-ActivatorTM, LM-TrainerTM or any other LM-DentalTM's product. Product used, and use of products shall be determined solely by doctor and evaluated for use with each individual patient where appropriate. Please refer to manufacturer's instructions for use.

ORTHODONTICS - ORTHODONTIC APPLIANCES

Overjet 1)



Before



After 1 year

Deep bite with palatal impingement 1)



Before



After 1 year

Single tooth anterior crossbite ²)



Before



After 15 days

Crowding ³)







After 10 months

Clinical pictures courtesy of 1) Dr. Rita Myrlund and Dr. Mari Dubland, University of Tromso, Norway. ⁽²⁾ Dr. Gioacchino Pellegrino, Management of eruption problems with preformed silicone orthodontic devices, Poster presented at 21. Janestagung der Deutsche Gesellschaft für Kinderzahnheilkunde 25.09 - 27.09 2014; Freiburg, Germany ¹) Dr. Gioacchino Pellegrino, Deep bite correction with a preformed appliance, Poster with oral presentation the Correscited Correction with a preformed appliance, Poster with oral presentation the Correscited at 21. Correct Correction with a preformed appliance, Poster with oral presentation to the Correction of the Correction of the Correction of the Correct Correct Correct Correct Correction of the Correct Correct Correct Correct Correction of the Correct Corre

"We can control the occlusion in a three dimensional way with LM-Activator™. We are able to control overbite, overjet, the lateral contacts of the lower and upper arch and to modify the sagittal growth."



Dr. Giacchino Pellegrino, DDS, Specialist in Orthodontics, Italy

References

^[1] Keski-Nisula, K., Hernesniemi, R., Heiskanen, M., Keski-Nisula, L., & Varrela, J. Orthodontic intervention in the early mixed dentition: A prospective, controlled study on the effects of the eruption guidance appliance. AM J of Orthodontics and Dentofacial Orthopedics, 2008:133(2), 254-260. https://doi.org/10.1016/j.ajodo.2006.05.039

Keski-Nisula K., Keski-Nisula L., Varrela J. Class II treatment in early mixed dentition with the eruption guidance appliance: effects and long-term stability. European Journal of Orthodontics, 2020:42(2):151-156. https://doi.org/10.1093/ejo/cjz092

^{ISI} Keski-Nisula K., Keski-Nisula L., Salo H., Voipio K., Varrela J. Dentofacial changes after Orthodontic Intervention with Eruption Guidance Appliance in the Early Mixed Dentition. Angle Orthod 2008;78(2):324-331. https://doi.org/10.2319/012607-37.1

^[4] Myrlund R., Dubland M., Keski-Nisula K., Kerosuo H. One year treatment effects of the eruption guidance appliance in 7- to 8-year -old children: a randomized clinical trial. European Journal of Orthodontics, 2015:37(2):128-134. https://doi.org/10.1093/ejo/cju014

^[5] Myrlund R., Keski-Nisula K., Kerosuo H. Stability of orthodontic treatment outcomes after 1-year treatment with the eruption guidance appliance in the early mixed dentition: A follow-up study. Angle Orthod 2019: 89(2):206-213. https://doi.org/10.2319/041018-269.1

^[8] Kerosuo, H., Heikinheimo, K., Nyström, M., Väkiparta, M. Outcome and long-term stability of an early orthodontic treatment strategy in public health care. European Journal of Orthodontics 2013:35(2):183-189. https://doi.org/10.1093/ejo/cjs087

^[7] Bishara S., B. Hoppens B., Jakobsen J., F. Kohout. Changes in the molar relationship between the deciduous and permanent dentitions: A longitudinal study. AM J Orthodontics and Dentofacial Orthopedics 1988:93(1):19-28. https://doi.org/10.1016/0889-5406(88)90189-8

^{III} Glasl B., Ludwig B., Schopf P. Prevalence and Development of KIG-relevant Symptoms in Primary School Students from Frankfurt am Main* Prävalenz und Entwicklung KIG-relevanter Befunde bei Grundschülern aus Frankfurt am Main*. Journal of Orofacial Orthopedics / Fortschritte der Kleferorthopädie 2006:67(6):414-423. https://doi.org/10.1007/s00056-006-0615-8

Janson G. R., da Silva C. C., Bergersen E. O., Henriques J. F., Pinzan A. Eruption guidance appliance effects in the treatment of Class II, Division 1 malocclusions. AM J of Orthodontics and Dentofacial Orthopedics 2000:117(2), 119-129. https://doi.org/10.1016/s0889-5406(00)70222-8

LM-Activator[™] MODEL ASSORTMENT features

With LM-Activator[™] alignment, leveling and anteroposterior correction can be done at the same time without separate phases. A large assortment of models makes it possible to select the appropriate appliance for the patient. Treatment complexity for both the clinician and the patient can be reduced.

The four basic LM-Activator[™] model features are: LOW and HIGH, and SHORT and LONG. The appliances are combinations of these features. All the models are available also for two arch widths: NARROW or WIDE. Also REINFORCED model with hard insert in the incisal area is available. The choice of model should always be based on an examination and diagnosis done by or under supervision of a specialist in orthodontic treatment. The appliance should always be fitted to the patient to ensure a good fit.




SHORT

NARROW

Model with a shorter molar section for patients whose second molars have not yet erupted.

LONG

Model with a longer molar section for patients whose second molars have erupted.

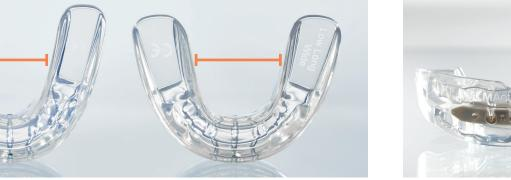


LOW

Model with basic appliance thickness is applicable to many different cases.

HIGH

Model with thicker premolar and molar area. Specifically designed for treating skeletal and dentoalveolar open bite cases.



There are two different arch widths of all basic models.

WIDE

Model for narrow and regular dental arch width. Mod

VIDE Model for wide dental arch y

Model for wide dental arch width.



All models are available also with incisal reinforcement.

REINFORCED

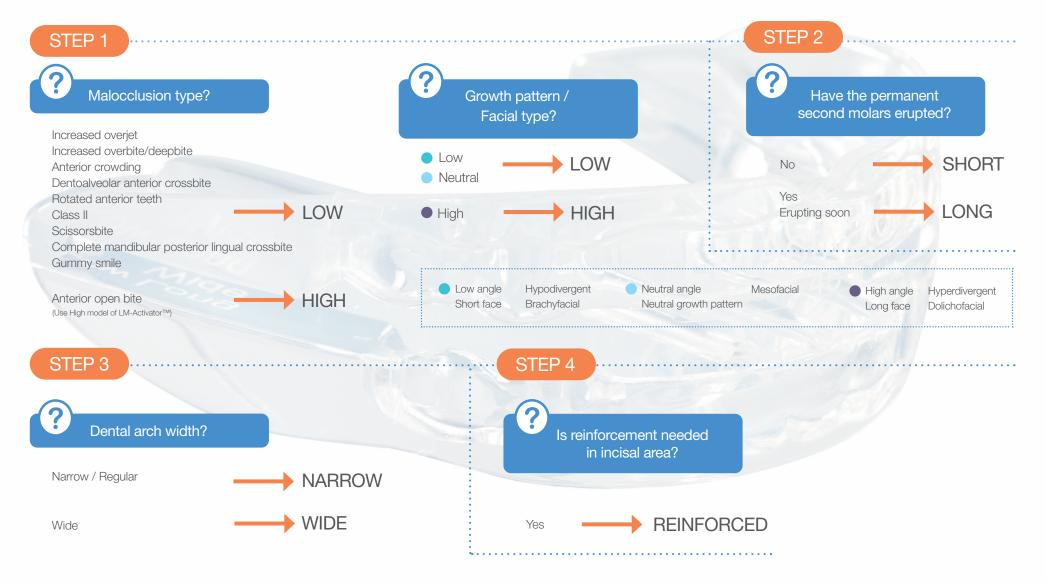
This model has a rigid reinforcement of harder material in the incisal area and is designed especially for skeletal deep bite cases. The model is also suitable for other patients who benefit from a firm surface and improved durability.

General steps on HOW TO CHOOSE the LM-Activator™ MODEL



Scan the QR and watch video guidelines on how to choose the LM-Activator™ model

The selection chart below provides some general basic guidelines on choosing the right LM-Activator[™] appliance for the patient. It is solely the responsibility of the treating doctor to evaluate and determine which model is best suitable for the inidividual patient.



The treating doctor is solely responsible and liable for diagnosis, treatment, and evaluating whether treatment with LM-ActivatorTM, LM-TrainerTM or any other LM-DentalTM's product is appropriate for a specific patient, and for the outcome of any treatment with LM-ActivatorTM, LM-TrainerTM or any other LM-DentalTM's product. Product used, and use of products shall be determined solely by doctor and evaluated for use with each individual patient where appropriate. Please refer to manufacturer's instructions for use.

Selecting THE SIZE MD (6

LM-OrthoSizer[™] is a tool for aiding the selection of the appropriate LM-Activator[™] size. The size is indicative and LM-Activator[™] should always be fitted to ensure the correct size.

- LM 9400 measures the distance across the upper incisors from the distal surface of the left lateral incisor to the distal surface of the right lateral incisor.
- LM 9402 is to be used like LM 9400 but with LM-ActivatorTM 2 series. The accuracy is improved with separate measures for mandible and maxilla.
- Both are compatible with LM mirror handles (LM 25 SI/XSI/ES, LM 28 XSI/ES).





LM 9400 LM-OrthoSizer™

Checking the fit of the appliance

Fitting the appliance to the patient is the most important step of size selection.

1. No crowding and no risk of crowding

Choose the size that matches the dentition. The canine rests at the bottom of the slot and no distalizing force is placed on the canine. If there is crowding or crowding is expected, consider a larger size to enable expansion of the arch perimeter. In case of diastema consider choosing a smaller size.

2. Crowding or risk of crowding

Select a size that is larger than the dentition. LtM-Activator^M guides the canine towards the bottom of its' slot and applies force distally on the canine.

3. The size is too large

The canine is guided against a ridge between two tooth slots and the appliance does not guide the teeth properly. Select a smaller size.

Re-evaluate the size of the appliance when the permanent maxillary and mandibular lateral incisors begin to erupt. It may be necessary to switch to a larger appliance.





LM 9402 LM-Activator™ 2 OrthoSizer™







LM-Activator[™] product range MD C€

LM-Activator[™] has been used by hundreds of thousands of patients around the world for correcting malocclusions and guiding the teeth and jaw to a healthy grow.

LM-Activator™ Low Short

Model with a shorter molar section for patients whose second molars have not yet erupted. Delivered in a yellow box.



10 94010LS 15 94015LS 20 94020LS 25 94025I S 30 94030LS 94035I S 35 40 94040LS 94045LS 45 50 94050LS 55 94055LS 60 94060LS 65 94065LS 70 94070I S

20

25

30

35

40

45

50

55

60

65

70

94020HS

94025HS

94030HS

94035HS

94040HS

94045HS

94050HS

94055HS

94060HS

94065HS

94070HS

Models for wide arch form and/or with reinforced incisal area - see the new generation LM-Activator™ 2 appliances on next page.

LM-Activator™ Low Long

Model with a longer molar section for patients whose second molars have erupted. Delivered in a blue box.



Size	NARROW
40	94040L
45	94045L
50	94050L
55	94055L
60	94060L
65	94065L
70	94070L

LM-Activator™ High Short

Model with a shorter molar section for patients whose second molars have not yet erupted. The High model is thicker in the region of second premolars and molars. It is specifically designed for treating skeletal and dentoalveolar open bite cases. Delivered in an orance box.



LM-Activator™ High Long

Model with a longer molar section for patients whose second molars have erupted. The High model is thicker in the region of second premolars and molars. It is specifically designed for treating skeletal and dentoalveolar open bite cases. Delivered in a green box.



Size	NARROW
45	94045H
50	94050H
55	94055H
60	94060H
65	94065H
70	94070H

ORTHODONTIC APPLIANCES

1.

ORTHODONTICS

LM-Activator™ 2 product range MD C€

LM-Activator[™] 2 is the new generation of LM-Activator[™] appliances. The models are the same as in LM-Activator[™], Low and High, Short and Long. In addition there are now two alternative arch widths, Narrow (regular width) and Wide, for all models. A model with incisal reinforcement for increased durability (Reinforced) is also introduced for all models and in two arch widths. LM-Activator[™] 2 has high gloss surface and improved markings.

LM-Activator™ 2 Low Short

Model with a shorter molar section for patients whose second molars have not yet erupted. Delivered in a yellow box.



Size	NARROW	Reinforced	WIDE	Reinforced
35	94235LSN	94235LSNR	94235LSW	94235LSWR
40	94240LSN	94240LSNR	94240LSW	94240LSWR
45	94245LSN	94245LSNR	94245LSW	94245LSWR
50	94250LSN	94250LSNR	94250LSW	94250LSWR
55	94255LSN	94255LSNR	94255LSW	94255LSWR
60	94260LSN	94260LSNR	94260LSW	94260LSWR
65	94265LSN	94265LSNR	94265LSW	94265LSWR
70	94270LSN	94270LSNR	94270LSW	94270LSWR

LM-Activator™ 2 Low Long

Model with a longer molar section for patients whose second molars have erupted. Delivered in a blue box.



Size	NARROW	Reinforced	WIDE	Reinforced
35	94235LLN	94235LLNR	94235LLW	94235LLWR
40	94240LLN	94240LLNR	94240LLW	94240LLWR
45	94245LLN	94245LLNR	94245LLW	94245LLWR
50	94250LLN	94250LLNR	94250LLW	94250LLWR
55	94255LLN	94255LLNR	94255LLW	94255LLWR
60	94260LLN	94260LLNR	94260LLW	94260LLWR
65	94265LLN	94265LLNR	94265LLW	94265LLWR
70	94270LLN	94270LLNR	94270LLW	94270LLWR

LM-Activator™ 2 High Short

Model with a shorter molar section for patients whose second molars have not yet erupted. The High model is thicker in the region of second premolars and molars. It is specifically designed for treating skeletal and dentoalveolar open bite cases. Delivered in an orange box.

LM-Activator™ 2 High Long

Model with a longer molar section for patients whose second molars have erupted. The High model is thicker in the region of second premolars and molars. It is specifically designed for treating skeletal and dentoalveolar open bite cases. Delivered in a green box.

	Size	NARROW	Reinforced	WIDE	Reinforced
	35	94235HSN	94235HSNR	94235HSW	94235HSWR
3 9	40	94240HSN	94240HSNR	94240HSW	94240HSWR
- and	45	94245HSN	94245HSNR	94245HSW	94245HSWR
and the second	50	94250HSN	94250HSNR	94250HSW	94250HSWR
12	55	94255HSN	94255HSNR	94255HSW	94255HSWR
	60	94260HSN	94260HSNR	94260HSW	94260HSWR
	65	94265HSN	94265HSNR	94265HSW	94265HSWR
LMAActivator 2	70	94270HSN	94270HSNR	94270HSW	94270HSWR



Size	NARROW	Reinforced	WIDE	Reinforced
35	94235HLN	94235HLNR	94235HLW	94235HLWR
40	94240HLN	94240HLNR	94240HLW	94240HLWR
45	94245HLN	94245HLNR	94245HLW	94245HLWR
50	94250HLN	94250HLNR	94250HLW	94250HLWR
55	94255HLN	94255HLNR	94255HLW	94255HLWR
60	94260HLN	94260HLNR	94260HLW	94260HLWR
65	94265HLN	94265HLNR	94265HLW	94265HLWR
70	94270HLN	94270HLNR	94270HLW	94270HLWR

LM-Trainer™ products MD (€

LM-Trainer[™] can be used in deciduous dentition, e.g. before LM-Activator[™] treatment. It can also be used in functional education and for habit correction, e.g. reverse swallowing and mouth breathing, when harmful oral habits risk causing malocclusions.



LM-Trainer™ Medium LM 94100T

- Slots for incisors and cuspids
- Lip bumber



edium LM-Trainer™ Small LM 94100S

- Slots for incisors, lip bumper
 - Smaller and softer than LM-Trainer[™] Medium



LM-Trainer™ Braces

LM 94100TB

- Used in conjunction with brackets and wires
- Brings the mandible forward for Class II correction
- Prevents irritation and wounding of soft tissueLip bumper

LM-Trainer™ 2 Medium LM 94100T2

- Bigger than LM-Trainer™ Medium
- High gloss surface
- Slots for incisors and cuspids
- High labial shields and shaped lingual flanges
- Enhanced lip bumber



LM-Activator™ motivational materials

Patient compliance is essential for successful treatment. The first month is crucial in adopting the habit to use the appliance (because creating a habit in general requires 3-4 weeks of regularity).

To motivate the patient and his/her family, age appropriate material is available for both preadolescents and adolescents. It is important to make sure the patient and his/her family understands that irregular use may be equivalent with no treatment at all.

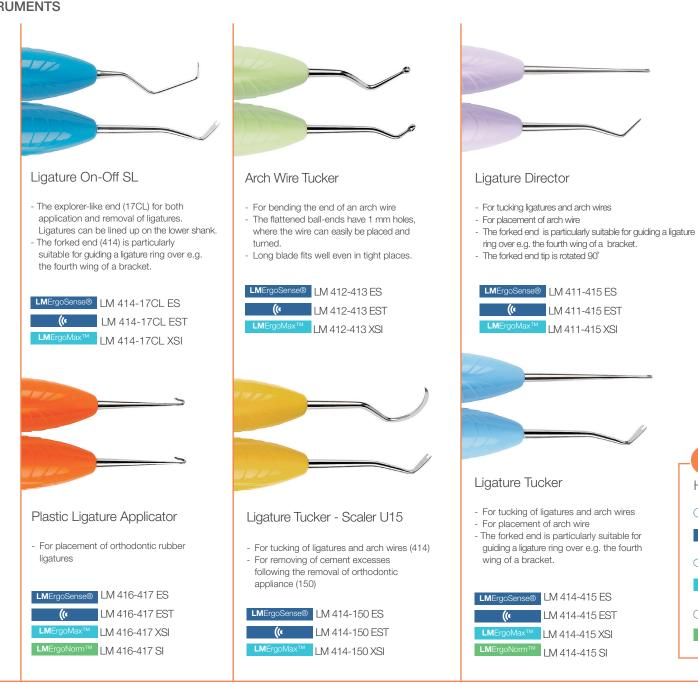
Ask for the available materials from you $\mathsf{LM}^{\mathsf{TM}}$ representative!

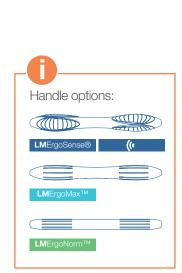
ORTHODONTIC HAND INSTRUMENTS

Mirror Handle, ortho

- Orthodontic mirror handle with Bausch-Verbiest design
- For measuring the sagittal overjet and vertical overbite
- Millimeter scale, total length 25 mm







LM[™] INNOVATION LM Dental Tracking System[™]

IMPROVING MATERIAL FLOWS AND PATIENT SAFETY Unique RFID intelligence in dental clinics



What if you could know the exact location and status of every dental instrument and material in your clinic?

LM Dental Tracking System[™] is the first commercially available system in dental industry to efficiently track and monitor instruments and materials using an advanced RFID technology.

The unique LM Dental Tracking System[™] is created by combining scanning readers, proprietary server software and dental instruments and materials with built-in or retrotagged RFID tags. The system gives the visibility of instruments and materials from storage and maintenance to patient care.

The scanned and documented information improves patient safety, material handling and increases cost efficiency. LM DTS[™] offers new possibilities within maintenance and clinical use for dental clinics.



KEY ADVANTAGES



Patient safety
- Safe materials
- Sterilized instruments
- Material traceability



Cost reduction
- Avoid time consuming manual controls
- Decrease stock
- Improve material flow



Asset management
- Ease consumption recording
- Indication of demand
- Improve time management

Documentation & education support



- Decrease loss

- Clinical training

- Patient session planning



LM[™] INNOVATION

LM-SERVO™ E INSTRUMENT CASSETTES MD C€

In LM-ServoTM E cassettes the instrument handles are clearly visible providing RFID tag readability and identification of individual instruments, though the tips are securely covered with safety shields preventing sharp injuries and protecting the blades.

The LM-Servo[™] E cassette series is available with built-in RFID tagging. This option makes E cassettes excellent tool for improving traceability by enabling easy handling and tracking of instruments as sets. Below you find the product codes for RFID tagged cassettes marked with RFID symbol.

The cassettes can be coded with silicone code buttons (LM 6000 - 6005) and attached to the LM-ServoMax™ with a special lock (LM 6417).



LMServoMax[™]


Optimal work flow & rational maintenance.

LM-ServoMax[™] tray system organises and rationalises the handling of dental instruments and accessories during the procedures and maintenance. It facilitates good infection control and saves time by reducing the handling of individual items. It also prolongs the life span of instruments and protects the personnel. Its versatile modules keep all instruments and

accessories organised in a single tray. The system is adaptable to treatment specific and individual needs.



Rational maintenance with minimal handling





LM-ServoMax[™] tray set LM 6410

- Includes: 1 set of universal trappers and 2 metal clips

- Dimensions: 288 x 185 x 29 mm



LM-ServoMax™ universal trapper, 2 pcs LM 6416



LM-ServoMax[™] metal clips, 2 pcs LM 6415

 For locking LM-Servo[™] 5 or LM-Servo[™] 8 instrument cassette on the tray





LM-ServoMax[™] standard case LM 6420

LM-ServoMax™ restoration / endo case LM 6430

LM-ServoMax foam, 20 pcs LM 6435

- For cleaning the endo files



LM-ServoMax™ ultrasonic tip case LM 6460

- For six ultrasonic tips



LM-ServoMax™ bur endofile case LM 6450

 For eight burs and fourteen files
 Includes adjustment and measuring scales for files



LM-ServoMax™ syringe holder LM 6495

 A stand attachable to the LM-ServoMax[™] tray to place the anesthetic syringe safely in the needle guard ■ LM-ServoMax[™] tray system modules have a universal design that complies the standard for dental tray dimensions. They are made of exceptionally durable special plastic which tolerate all common cleaning and sterilisation methods and agents (max 134 °C / 273 °F). Modules are sold empty.



LM-ServoMax[™] waste cup holder LM 6490



LM-ServoMax[™] instrument rack



- Color-coded rails for attaching instruments to the LM-ServoMax[™] tray
- Length adjustable according to the size of instruments
- Package 2 pcs / color

LM-SERVO™ CASSETTES MD €€

In LM-Servo[™] cassettes hand instruments are locked securely but rotate freely for optimal cleaning and guaranteed infection control. The cassettes can be coded with silicone code buttons.

The cassettes can be attached to the LM-ServoMax™ tray with metal clips (LM 6415).



LM-Servo[™] 5 LM 6650

- For five hand instruments
- Dimensions: 180 x 86 x 28 mm



LM-Servo[™] 8 LM 6680

- For eight hand instruments

- Dimensions: 180 x 136 x 28 mm

CODING PRODUCTS

Code buttons



- For color-coding the LM-Servo[™] and LM-Servo[™] E cassettes
- Package 20 pcs / color



Code rings



- For color-coding hand instruments

- Package 50 pcs / color

SHARPENING MACHINE

LMRondoPlus[™]

Instruments used in treating hard tissue blunt quickly, naturally compromising efficiency and results. Periodontal instruments should be sharpened regularly.



Easy and quick

- Simple method the blade is held in the correct sharpening position and the grinding stone rotates
- Sharpening one instrument only takes a few seconds

Versatile

- For both periodontal and preparation instruments
- For both right or left handed
- The direction of rotation can be selected

Accurate and safe

- A dual-position instrument rest. The upper position is for preparation instruments and the lower for periodontal instruments
- The original blade form is preserved
- Low rotational speed the blade will not heat up nor will its temper be affected

The fine-grain ceramic stone is 400 grit. Finer and coarser sharpening stones are available as spare parts.





Interactive demonstration and instruction CD and handy quick guide included!

LM-RondoPlus™

LM 8600

Package includes: Sharpening machine, foot pedal, 400 grit sharpening stone, 2 LM-Fingos™, 5 emery tapes, instruction CD and quick guide



On either side of the LM-RondoPlus[™] there are LM-Fingo[™] test sticks. Sharpness can be tested both with Fingo mounted on the LM-RondoPlus[™] or your finger. The Fingo is made of an acrylic plastic and is sized to fit all users.

Spare Parts	
Grinding stone	LM 8630 Foot pedal
LM 8660 600 grit (white)	LM 8550 Emery tapes, 5 pcs
LM 8640 400 grit, coarser (grey)	LM 8602 LM-Fingo™ 2 pcs
LM 8632 320 grit, coarsest (black)	LM 8606 LM-Fingo™, 6 pcs

LM[™] INSTRUMENT REPROCESSING RECOMMENDATIONS

To take best care of your premium quality instruments

By following LM[™] reprocessing recommendations, you can ensure your instruments to have both long life and high level performance. To take best care of your high-quality instruments pay attention to the recommendations and ensure that only validated procedures are used for cleaning and sterilization. For the hand instrument maintenance use LM-ServoMax[™] tray system and LM-Servo[™] cassettes in order to protect the instruments and avoid sharp injuries.

LM DTS™ FOR IMPROVED PATIENT SAFETY

With LM Dental Tracking System[™] you can increase patient safety with automated evidence-based infection control checks, creating a verifiable human-first approach. LM DTS[™] provides possibilities for infection control documentation, automated checks and alerts, material traceability, reprocessing process documentation and records of maintenance and sterilization procedures. For more information go to www.dentaltracking.com or contact your LM[™] representative.



Go to www.lm-dental.com/ REPROCESSING to read the recommendations



LMDental[™]

LM-Instruments Oy Norrbyn rantatie 8 | FI-21600 Parainen | Finland Tel. +358 2 4546 400 info@lm-dental.com | www.lm-dental.com